
# ANNUAL ACCOUNTS

IISc 2016-17



INDIAN INSTITUTE OF SCIENCE



### **Contents**

Balance Sheet	1
Income and Expenditure Account	2
Schedule 1 – Corpus/Capital Fund	3
Schedule 2 – Designated Funds	4
Schedule 2A – Earmarked/Endowment Funds	5
Schedule 3 – Current Liabilities & Provisions	6
Schedule 3A – Unutilised Grants	8
Schedule 4 – Fixed Assets	9
Schedule 5 – Investments from Earmarked/ Endowment Funds (Agencywise)	10
Schedule 5A – Investments from Earmarked/ Endowment Funds (Fundwise)	11
Schedule 6 – Investments - Others	12
Schedule 7 – Current Assets	13
Schedule 8 – Loans, Advances & Deposits	14
Schedule 9 – Academic Receipts	16
Schedule 10 – Plan & Non Plan (MHRD)	17
Schedule 11 – Income from Investments	18
Schedule 12 – Interest Earned	19
Schedule 13 – Other Income	20
Schedule 14 – Prior Period Income	21
Schedule 15 – Staff Payments & Benefits (Establishment Expenses)	22
Schedule 16 – Academic & Working Expenses	23
Schedule 17 - Significant Accounting Policies	24
Schedule 18 - Contingent Liabilities and Notes to Accounts	26
Receipts and Payments Account	28
Audit Report 2016-17	

<b>ANNEXURE</b>	S37
Annexure A	<ul> <li>Abstract Statement of Operations Under Plan Grants38</li> </ul>
Annexure B	<ul> <li>Part II - Non-Recurring Grants</li> <li>Abstract Statement of</li> <li>Operations Under Non-Recurring</li> <li>and Other Grants</li></ul>
Annexure C	- Investments - Prizes, Medals & Endowments Fund50
Annexure D	- Fixed Deposits55
Annexure E	– Interest Receivable 56
Annexure F	<ul> <li>Part IA Recurring</li> <li>Statement of Actual Expenditure57</li> </ul>
Annexure G	- Statement Showing the Value of Buildings61
Annexure H	– Value of Capital Works in Progress 68
Annexure I	- Bank Balances of Various Bank Accounts69
Details for C	losing Balances70
PROVIDENT	FUND ACCOUNT71
	<b>FUND ACCOUNT71</b> et72
Balance She	
Balance She	et72
Balance She Income and Schedule 1	et72 Expenditure Account73
Balance She Income and Schedule 1 Schedule 2	et72 Expenditure Account73 – Unclaimed Dues74
Balance She Income and Schedule 1 Schedule 2 Receipts and	et
Balance She Income and Schedule 1 Schedule 2 Receipts and	et
Balance She Income and Schedule 1 Schedule 2 Receipts and MUTUAL BE Balance She	et
Balance She Income and Schedule 1 Schedule 2 Receipts and MUTUAL BE Balance She Income and	et
Balance She Income and Schedule 1 Schedule 2 Receipts and MUTUAL BE Balance She Income and Schedule 1	et
Balance She Income and Schedule 1 Schedule 2 Receipts and MUTUAL BE Balance She Income and Schedule 1 Receipts and	et
Balance She Income and Schedule 1 Schedule 2 Receipts and MUTUAL BE Balance She Income and Schedule 1 Receipts and	et
Balance She Income and Schedule 1 Schedule 2 Receipts and MUTUAL BE Balance She Income and Schedule 1 Receipts and NEW DEFIN PENSION SO Balance She	et



#### Balance Sheet as at 31.03.2017

SOURCES OF FUNDS	SCHEDULE	2016-17	2015-16
		₹	₹
CORPUS/CAPITAL FUND	1	19,52,76,01,244	18,53,07,94,855
DESIGNATED/EARMARKED/ENDOWMENT FUNDS	2 & 2A	5,10,85,37,764	4,05,54,30,819
CURRENT LIABILITIES & PROVISIONS	3	6,63,13,26,034	5,69,56,97,462
TOTAL		31,26,74,65,042	28,28,19,23,136
APPLICATION OF FUNDS	SCHEDULE	2016-17	2015-16
FIXED ASSETS		₹	₹
Tangible Assets	4	12,46,39,76,671	12,13,50,85,695
Intangible Assets	4	13,61,03,506	6,64,15,889
Capital Works-In-Progress	4	74,35,03,195	65,92,56,414
INVESTMENTS FROM EARMARKED/ ENDOWMENT FUNDS			
Long Term	5(A)	10,47,48,56,531	8,80,13,62,150
Short Term		-	-
INVESTMENTS - OTHERS	6	30,00,00,000	30,00,00,000
CURRENT ASSETS	7	6,24,66,72,527	5,26,64,49,913
LOANS, ADVANCES & DEPOSITS	8	90,23,52,612	1,05,33,53,075
TOTAL		31,26,74,65,042	28,28,19,23,136
Significant Accounting Policies	17	-	-

18

Sd/-

**Contingent Liabilities and Notes to Accounts** 

Ms. Indumati Srinivasan

Financial Controller

Sd/-

Prof. Anurag Kumar

Director



# Income and Expenditure Account for the year ended 31.3.2017

PARTICULARS	SCHEDULE	2016-17	2015-16
A. INCOME		₹	₹
Academic Receipts	9	10,17,54,404	9,05,08,876
Grants/Subsidies	-	-	-
a) Grants from Govt. of India - Plan & Non Plan	10	3,55,48,34,561	3,45,90,05,287
b) Grants from State Govts	10	10,000	1,10,000
Income from Investments	11	34,67,95,365	28,57,35,294
Interest Earned	12	-	-
Other Income	13	5,42,32,213	7,24,61,266
Project Earnings	-	12,90,13,559	12,09,85,415
Prior Period Income	14	4,72,03,496	-
TOTAL - A	-	4,23,38,43,598	4,02,88,06,138
B. EXPENDITURE			
Staff Payments & Benefits (Establishment Expenses)	15	2,37,40,09,505	2,28,09,34,360
Academic Expenses	16	16,91,74,118	17,36,11,535
Administrative Expenses & General Expenses	16	2,47,48,772	2,04,60,259
Electricity & Water	16	40,54,43,275	37,53,05,920
Repairs & Maintenance	16	4,99,02,265	3,35,63,830
Finance Costs	-	-	-
Research Associateship	-	6,36,33,520	5,16,56,686
Students Scholarships - Plan	10	53,15,63,078	58,41,10,817
Recurring Expenses - Plan	10	8,50,46,938	10,24,42,022
Expenditure against Project Earnings	-	17,04,97,305	9,85,23,667
Prior Period Expenses	-	73,09,707	-
Depreciation	-	1,04,37,59,600	99,84,70,953
TOTAL - B	-	4,92,50,88,083	4,71,90,80,049
Balance being excess of Income over Expenditure (A - B) transferred to/from Designated Fund	-	(69,12,44,485)	(69,02,73,911)
a) Building Fund		-	-
b) Others - Research & Innovation Fund		35,25,15,115	30,81,97,042
Balance being Deficit Carried to Capital Fund		1,04,37,59,600	99,84,70,953



#### Corpus/Capital Fund

PARTICULARS	2016-17	2015-16
	₹	₹
A. CORPUS FUND		
Balance at the beginning of the year	5,54,12,00,228	5,03,03,02,561
Additions during the year		
a) Donations	4,03,25,990	5,54,36,087
b) Premium paid for SBI Perpetual Bonds	(10,78,180)	(1,217)
c) Accrued Interest on SBI Perpetual Bonds	(42,87,945)	-
d) Interest - Savings Bank A/c	21,56,651	_
e) Interest on Investments	47,68,64,499	45,54,62,797
BALANCE AT THE YEAR END - (A)	6,05,51,81,243	5,54,12,00,228
B. CAPITAL FUND		
Balance at the beginning of the year	12,98,95,94,627	12,27,22,10,124
Add: Grants utilised to the extent of Capital Expenditure - Additions to Capital Fund	-	-
1. Plan Grants (MHRD, Govt. of India)	38,51,07,120	39,06,11,156
2. Sponsored Projects, where ownership vests in the Institute	53,94,70,294	84,66,91,473
3. Others	11,16,25,684	9,21,21,611
4. Capital Works-in-progress	37,10,83,538	2,50,04,433
5. Buildings - Plan Grants MHRD	12,08,03,517	33,62,06,995
6. Buildings - from Capital WIP	28,68,36,757	-
7. Challakere Buildings	54,49,566	10,53,32,394
TOTAL	14,80,99,71,103	14,06,81,78,186
Less: Value of Assets written off	69,54,745	61,86,332
Less: Works-in-progress transferred to Buildings A/c	28,68,36,757	3,18,55,274
Less: Works-in-progress - excess capitalised	-	4,20,71,000
Less: Deficit transferred from the Income & Expenditure Account	1,04,37,59,600	99,84,70,953
BALANCE AT THE YEAR END - (B)	13,47,24,20,001	12,98,95,94,627
BALANCE AT THE YEAR END - (A + B)	19,52,76,01,244	18,53,07,94,855



# **Designated Funds**

SCHEDULE - 2

			FUND WISE BREAK UP		TOTAL	AL
	PARTICULARS	FUND FOR APPLIED RESEARCH	RESEARCH & INNOVATION FUND	IISc CENTENARY FUND	2016-17	2015-16
		th.	th/	₩	₩	h/
⋖	a) Opening Balance	16,95,72,905	2,70,83,47,791	4,40,14,544	2,92,19,35,240	2,37,67,69,263
	b) Additions during the year	ı	ı	1	1	19,16,816
	c) Income from Investments made of the funds	1,07,44,890	9,36,03,319	31,68,750	10,75,16,959	8,60,13,300
	d) Accrued Interest on Investments	21,48,502	12,03,77,947	1	12,25,26,449	12,44,81,757
	e) Interest on Savings Bank A/cs	1	14,86,488	1	14,86,488	6,80,719
	f) Others additions (Refer SAP)	2,70,17,747	7,86,613	1	2,78,04,360	2,85,12,019
	g) Excess of Income over Exp.	1	35,25,15,115	1	35,25,15,115	30,81,97,042
	Total - (b to g)	3,99,11,139	56,87,69,482	31,68,750	61,18,49,371	54,98,01,653
	TOTAL (A)	20,94,84,044	3,27,71,17,273	4,71,83,294	3,53,37,84,611	2,92,65,70,916
Δ	Utilisation/Expenditure towards objectives of funds					
	i) Capital Expenditure	ı	I	48,66,466	78,66,466	1
	ii) Revenue Expenditure	30,82,125	ı	3,60,258	34,42,383	46,35,676
	TOTAL (B)	30,82,125	ı	52,26,724	83,08,849	46,35,676
	CLOSING BALANCE AT THE YEAR END (A-B)	20,64,01,919	3,27,71,17,273	4,19,56,570	3,52,54,75,762	2,92,19,35,240



# Earmarked/Endowment Funds

					3	FUND WISE BREAK UP	AK UP				TOTAL	AL
	PARTICULARS	FUND FOR HOUSE BUILDING ADVANCE	TATA TRUST FUND FOR I HOUSING	TATA TRUST REVOLVING FUND (SDTT)	AMENITIES FUND	TATA WELFARE TRUST - CCS	STUDENTS EMERGENCY RELIEF FUND	STUDENTS AID FUND	CISTUP	PRIZES, MEDALS & ENDOWMENTS FUND	2016-17	2015-16
		₩	₩	₩	₩	₩~	₩~	₩	₩~	₩	<b>th</b> ~	₩
⋖	a) Opening Balance	2,45,18,075	2,29,23,686	41,51,344	4,55,21,151	1,19,40,698	21,90,681	60,69,174	31,08,72,283	70,53,08,487	1,13,34,95,579	96,34,83,975
	b) Additions during the year	1	ı	1	1	1	1	ı	ı	1	1	17,68,35,927
	c) Income from Investments made of the funds	I	17,27,113	ı	ı	I	ı	4,59,450	3,69,44,476	5,16,82,358	9,08,13,397	6,02,72,876
	d) Accrued Interest on Investments	I	3,18,203	I	16,26,296	6,80,931	I	38,002	I	1,63,10,356	1,89,73,788	2,96,48,909
	e) Interest on Savings Bank A/cs	I	ı	ı	ı	ı	ı	ı	I	1	ı	•
	f) Others additions (Refer SAP)	2,48,633	ı	8,54,717	9,91,67,473	3,56,767	27,92,761	ı	1	30,57,86,337	40,92,06,688	1,32,34,854
	Total - (b to f)	2,48,633	20,45,316	8,54,717	10,07,93,769	10,37,698	27,92,761	4,97,452	3,69,44,476	37,37,79,051	51,89,93,873	27,99,92,566
	TOTAL(A)	2,47,66,708	2,49,69,002	50,06,061	14,63,14,920	1,29,78,396	49,83,442	65,66,626	34,78,16,759	1,07,90,87,538	1,65,24,89,452	1,24,34,76,541
Δ	Utilisation/Expenditure towards objectives of funds											
	i) Capital Expenditure	1	I	1	1	1	ı	ı	ı	ı	ı	•
	ii) Revenue Expenditure	1	ı	1	1	3,57,698	24,90,940	1	4,78,16,759	1,87,62,053	6,94,27,450	10,99,80,962
	TOTAL (B)	•	1	1	•	3,57,698	24,90,940	1	4,78,16,759	1,87,62,053	6,94,27,450	10,99,80,962
	CLOSING BALANCE AT THE YEAR END (A - B)	2,47,66,708 2,49,69,002	2,49,69,002	50,06,061 14,63,14,9	14,63,14,920	1,26,20,698	24,92,502	65,66,626	30,00,00,000	30,00,00,000   1,06,03,25,485   1,58,30,62,002		1,13,34,95,579



#### **Current Liabilities & Provisions**

	PARTICULARS	AS ON 31.03.2017	AS ON 31.03.2016
		₹	₹
Α	CURRENT LIABILITIES		
1	Deposits from Staff		
	a) Life Insurance Corporation of India	12,64,902	12,86,825
	b) Postal Life Insurance	2,83,355	2,79,097
	c) Bank Loans	2,86,093	2,45,442
	d) Deputation Deposits	3,85,646	3,07,591
	e) Others	76,75,258	56,29,047
	TOTAL - 1	98,95,254	77,48,002
2	Deposits from Students		
	a) Library Deposit	3,01,07,244	2,46,46,244
	b) Statutory Deposit	1,39,63,980	79,95,980
	c) Hostel Establishment	82,22,626	59,46,293
	TOTAL - 2	5,22,93,850	3,85,88,517
3	Sundry Creditors		
	a) For Goods & Services	18,59,47,951	18,25,90,734
	b) For Third Party Insurance Agents	11,39,213	5,51,770
	c) Academic Departments/Units/Centres/Others	37,03,901	30,65,656
	d) For Others	35,69,498	12,65,195
	TOTAL - 3	19,43,60,563	18,74,73,355
4	Deposits - Others (including EMD, Security Deposit)	8,03,50,465	8,29,96,437
5	Statutory Liabilities		
	a) Income tax from Staff/Pensioners	1,68,91,726	1,53,61,646
	b) Income tax from Contractors/Suppliers	43,44,947	1,14,97,611
	c) Profession Tax	2,19,200	2,37,400
	d) Luxury Tax	1,07,840	1,82,195
	e) Service Tax	1,61,600	1
	f) Karnataka Value Added Tax	-	-
	g) 1% Labour Cess from Contractors	8,81,925	14,76,116
	h) Provident Fund A/c	1,31,77,506	1,28,45,842
	i) MBF/NDCPS A/c	50,165	64,100
	TOTAL - 5	3,58,34,909	4,16,64,911



#### **Current Liabilities & Provisions (contd.)**

	PARTICULARS	AS ON 31.03.2017	AS ON 31.03.2016
		₹	₹
6	Other current liabilities		
	a) MHRD - Plan Grants (As per Sch.10)	41,45,426	17,42,91,885
	b) MHRD - Non Plan Grants (As per Sch.10)	46,57,022	-
	c) Receipts against Sponsored Research Schemes	4,52,20,37,590	3,65,02,52,170
	d) Receipts against Developmental Projects ( Annexure - B)	96,36,34,660	82,34,31,555
	e) Centre for Continuing Education	3,08,48,033	2,34,48,176
	f) Faculty Club/TMC/Gymkhana	1,84,400	1,75,495
	g) Departmental Deposits/SSB Award	39,08,500	46,28,500
	h) Receipts against Sponsored fellowhips & scholarships	3,97,50,966	-
	i) Unidentified Receipts	7,93,93,886	6,17,35,271
	j) Conferences & Workshops	2,01,81,391	2,93,48,908
	k) Departmental Initiatives	3,67,85,522	3,39,30,357
	l) Consultancy Projects	26,45,08,692	25,18,70,797
	m) ODAA Projects	3,90,77,690	5,06,56,243
	n) Central Facilities	55,75,325	7,11,930
	o) Travel Support by Other Agencies	17,97,378	13,53,287
	p) Salary Payable	23,23,33,391	22,25,42,400
	q) DA Arrears Payable	52,21,121	83,49,266
	r) Sri Krishna Shelters	40,00,000	-
	TOTAL - 6	6,25,80,40,993	5,33,67,26,240
	TOTAL (A)	6,63,07,76,034	5,69,51,97,462
В	PROVISIONS		
	1. For Taxation	-	-
	2. Gratuity	-	-
	3. Superannuation Pension	-	-
	4. Accumulated Leave Encashment	-	-
	5. Trade Warranties/Claims	-	-
	6. Audit Fee	5,50,000	5,00,000
	TOTAL (B)	5,50,000	5,00,000
	TOTAL (A + B)	6,63,13,26,034	5,69,56,97,462





	PARTICULARS	2016-17	2015-16
		₹	₹
A	Plan Grants: MHRD, Government of India		
	Balance B/F	17,42,91,885	38,76,62,875
	Add: Receipts during the year	1,20,54,00,000	1,20,00,00,000
	TOTAL (a)	1,37,96,91,885	1,58,76,62,875
	Less: Refunds	-	-
	Less: Utilized for Revenue Expenditure	61,66,10,016	68,65,52,839
	Less: Utilized for Capital Expenditure	75,89,36,443	72,68,18,151
	TOTAL (b)	1,37,55,46,459	1,41,33,70,990
	Unutilized carried forward (a-b) to Schedule 3 - Current Liabilities	41,45,426	17,42,91,885
В	Non Plan Grants : MHRD, Government of India		
	Balance B/F	(8,23,18,433)	15,15,375
	Add: Grants released during the year	3,02,52,00,000	2,69,09,00,000
	Add: Academic and Other Income/Prior Period Income	15,34,29,157	16,32,66,144
	TOTAL (a)	3,09,63,10,724	2,85,56,81,519
	Less: Refunds	-	-
	Less: Utilized for Revenue Expenditure	3,09,16,53,702	2,93,79,99,952
	Less: Utilized for Capital Expenditure	-	-
	TOTAL (b)	3,09,16,53,702	2,93,79,99,952
	Unutilized carried forward (a-b) to Schedule 8 - Loans, Advances & Deposits	46,57,022	(8,23,18,433)
С	Grants from State Govt.		
	Balance B/F	_	_
	Add: Receipts during the year	10,000	1,10,000
	TOTAL (a)	10,000	1,10,000
	Less: Utilized for Revenue Expenditure	10,000	1,10,000
	Less: Utilized for Capital Expenditure	_	-
	TOTAL (b)	10,000	1,10,000
	Unutilized carried forward (a-b)	-	-
	GRAND TOTAL (A + B + C)	88,02,448	9,19,73,452



# SCHEDULE - 4 Fixed Assets

			GROSS BLOCK	ВГОСК			DEPRECIAT	DEPRECIATION FOR THE YEAR		NETB	NET BLOCK
	ASSET HEADS	OPENING BALANCE 01.4.2016	ADDITIONS	DEDUCTIONS	CLOSING BALANCE 31.3.2017	RATE %	OPENING BALANCE 01/04/2016	DEPRECIATION FOR THE YEAR (2016-17)	TOTAL DEPRECIATION	AS ON 31.03.2017	AS ON 31.03.2016
-	2	8	7	2	9	7	8	6	10	11	12
		Hv.	ltv.	Hv.	₩		₩~	H~	₩	₩	₩
_	a) Freehold Land	41,00,230	1	ı	41,00,230	%0	ı	ı	'	41,00,230	41,00,230
	b) Land @ Challakere	4,50,00,000	ı	ı	4,50,00,000	%0	ı	ı	1	4,50,00,000	4,50,00,000
2	Site Development	1	ı	ı	1	%0	ı	ı	1	1	1
က	Buildings (Annexure - G)	3,28,96,27,313	41,30,89,840	29,42,505	3,69,97,74,648	2%	48,32,78,940	7,39,95,493	55,72,74,433	3,62,57,79,155	3,28,96,27,313
7	Plant & Machinery	36,71,792	5,28,10,479	ı	5,64,82,271	2%	1,93,252	28,24,114	30,17,366	5,36,58,157	36,71,792
2	Electrical Installation	ı	ı	ı	1	2%	ı	I	1	1	ı
9	Tube wells & Water Supply System	1	ı	ı	1	2%	ı	ı	1	1	1
7	Office Equipment	49,00,345	18,68,232	ı	67,68,577	7.50%	3,97,325	5,07,643	9,04,968	62,60,934	49,00,345
∞	Laboratory & Scientific Equipment	7,27,96,18,927	62,35,47,696	39,32,773	7,89,92,33,850	%8	6,06,23,22,606	63,19,38,708	6,69,42,61,314	7,26,72,95,142	7,27,96,18,927
6	Audio Visual Equipment	1,61,91,515	3,25,28,589	ı	4,87,20,104	7.50%	13,12,826	36,54,008	49,66,834	4,50,66,096	1,61,91,515
10	Furniture, Fixtures & Fittings	15,84,76,074	2,44,95,542	79,467	18,28,92,149	7.50%	12,50,03,904	1,37,16,911	13,87,20,815	16,91,75,238	15,84,76,074
=	Computers/Peripherals/Printers/ Servers/UPS	65,61,26,463	13,37,75,512	ı	78,99,01,975	20%	34,03,49,559	15,79,80,395	49,83,29,954	63,19,21,580	65,61,26,463
12	Sports Equipment	ı	3,01,110	ı	3,01,110	%8	ı	24,089	24,089	2,77,021	1
13	Vehicles	29,04,546	1	1	29,04,546	10%	62,96,563	2,90,455	65,87,018	26,14,091	29,04,546
14	Books & Scientific Journals	67,44,68,491	64,52,651	ı	68,09,21,142	10%	1,28,32,74,496	6,80,92,114	1,35,13,66,610	61,28,29,028	67,44,68,491
	TOTAL (A)	12,13,50,85,695	1,28,88,69,651	69,54,745	13,41,70,00,601		8,30,24,29,471	95,30,23,930	9,25,54,53,401	12,46,39,76,671	12,13,50,85,695
15	CAPITAL WORKS -IN - PROGRESS (B)	65,92,56,414	37,10,83,538	28,68,36,757	74,35,03,195		•	•	•	74,35,03,195	65,92,56,414
	INTANGIBLE ASSETS	OPENING BALANCE 01.4.2016	ADDITIONS	DEDUCTIONS	CLOSING BALANCE 31.3.2017	RATE %	OPENING BALANCE 01/04/2016	AMORTISATION FOR THE YEAR	TOTAL AMORTISATION/ ADJUSTMENTS	31.03.2017	31.03.2016
		H~	H~	₩.	Hv.		₩	₩.	Hv.	₩	Hv.
16	Computer Software	72,53,161	91,29,172	I	1,63,82,333	%07	57,46,973	65,52,933	1,22,99,906	98,29,400	72,53,161
17	E-Journals	5,91,62,728	15,12,94,115	1	21,04,56,843	%07	9,66,05,371	8,41,82,737	18,07,88,108	12,62,74,106	5,91,62,728
92	Patents & Copyrights	1	1	1	1		1	1	1	1	1
	TOTAL (C)	6,64,15,889	16,04,23,287	1	22,68,39,176		10,23,52,344	9,07,35,670	19,30,88,014	13,61,03,506	6,64,15,889
	GRAND TOTAL (A+B+C)	12,86,07,57,998	1,82,03,76,476	29,37,91,502	14,38,73,42,971		8,40,47,81,816	1,04,37,59,599	9,44,85,41,416	13,34,35,83,372	12,86,07,57,998



#### **Investments from Earmarked/Endowment Funds**

	PARTICULARS	AS ON 31.03.2017	AS ON 31.03.2016
		₹	₹
1	In Central Government Securities	2,19,26,00,000	1,56,26,00,000
2	In State Government Securities	-	-
3	Other approved Securities	-	-
4	Shares	-	-
5	Debenture and Bonds	-	-
6	Term Deposit with Banks	1,95,05,86,531	2,51,73,52,150
7	Financial Institutions	5,01,76,70,000	4,67,43,00,000
8	Public Sector Undertakings	-	25,32,10,000
9	Units in Mutual Funds	1,61,40,00,000	9,39,00,000
	TOTAL	10,77,48,56,531	9,10,13,62,150





	PARTICULARS	AS ON 31.03.2017	AS ON 31.03.2016
		₹	₹
1	Corpus Fund	5,92,07,34,381	5,37,14,50,000
2	Fund for Applied Research	17,50,00,000	16,00,00,000
3	Research & Innovation Fund	3,15,42,20,000	2,52,15,50,000
4	IISc Centenary Fund	3,25,00,000	3,25,00,000
5	Tata Housing Fund	2,42,00,000	1,83,50,000
6	Tata Welfare Trust Fund (CCS)	80,00,000	80,00,000
7	Students Aid Fund	24,00,000	56,00,000
8	Endowment Fund	1,01,78,02,150	68,39,12,150
9	Amenities Fund	14,00,00,000	-
	TOTAL	10,47,48,56,531	8,80,13,62,150



#### **Investments - Others**

	PARTICULARS	AS ON 31.03.2017	AS ON 31.03.2016
		₹	₹
1	CISTUP	30,00,00,000	30,00,00,000
	TOTAL	30,00,00,000	30,00,00,000



#### **Current Assets**

	PARTICULARS	AS ON 31.03.2017	AS 0N 31.03.2016
		₹	₹
1	Stock	1,87,52,250	1,78,85,068
	a) Stores & Spares	-	-
	b) Loose Tools	-	-
	c) Publications	-	-
	d) Laboratory Chemicals, Consumables & Glass Ware	-	-
	e) Building Material	-	-
	f) Electrical Items	-	-
	g) Stationery	-	-
	h) Water Supply Material	-	-
2	Sundry Debtors		
	a) Debts Outstanding for a period exceeding six months	-	-
	b) Others	-	-
3	Cash and Bank Balances		
	a) Cash on Hand - Main A/cs	3,63,832	4,47,163
	b) Cash on Hand - CSSP (Schemes)	6,23,368	6,36,969
	Bank Balances		
	a) With Scheduled Banks		
	In Current Accounts - (as per Annexure-I)	32,61,132	3,00,15,324
	In Term Deposit Accounts (as per Annexure-D)	5,50,99,00,000	4,50,01,00,000
	In Savings Accounts - (as per Annexure-I)	71,37,69,748	71,72,14,931
	b) With Non-Scheduled Banks		
	In Term Deposit Accounts	_	-
	In Savings Accounts	_	-
	i) In Current Accounts	-	-
	ii) In Term Deposit accounts (Fixed Deposits - Annexure-D)	-	-
	iii) In Savings Accounts (Annexure-I)	-	-
4	Post Office - Savings Accounts	-	-
5	Postal Franking Machine	2,197	1,50,458
	TOTAL 2 - 5	6,22,79,20,277	5,24,85,64,845
	TOTAL	6,24,66,72,527	5,26,64,49,913



#### Loans, Advances & Deposits

	PARTICULARS	AS ON 31/03/2017	AS 0N 31/03/2016
		₹	₹
1	Advances to Employees (Non-interest bearing)		
	a) Salary	-	-
	b) Festival	36,76,800	41,94,300
	c) Medical Advance	-	-
	d) LTC	13,48,986	6,25,567
	e) Travel	8,91,465	4,18,465
	f) Others	41,915	41,915
2	Long Term Advances to employees (Interest Bearing)		
	a) Vehicle Loan	-	-
	b) Home Loan	-	-
	c) Others	-	-
3	Advances to Students (Non-interest bearing)		
	a) Travel	57,73,100	45,02,960
	b) Others	18,81,607	26,74,607
4	Advances and other amounts recoverable in cash or kind or for value to be received:		
	a) Suppliers (Local & Foreign)	22,00,63,793	5,30,84,677
	b) Academic Departments/Units/Centres/Others	98,84,859	28,24,179
5	Prepaid Expenses		
	a) E-Journals	3,69,47,540	2,16,64,780
	b) Others	-	-
6	Deposits		
	a) Electricity - BESCOM	2,05,76,044	2,05,52,264
	b) DCIT, TDS (Income Tax Department)	-	-
	c) Telephone	-	-
7	Interest Income Accrued:		
	a) On Investments from Earmarked/Endowment Funds	24,40,50,315	31,22,29,483
	b) On Investments - Others	-	1,08,72,283
	c) On Term Deposit Accounts	9,76,22,473	7,21,50,144



#### Loans, Advances & Deposits (contd.)

	PARTICULARS	AS ON 31/03/2017	AS ON 31/03/2016
		₹	₹
8	Others Current assets receivable		
	a) Non Plan (MHRD)	-	8,23,18,433
	b) Debit balances in Developmental Projects (As per Annexure-B)	2,34,37,667	3,79,58,541
	c) Debit balances in Sponsored Research Schemes	22,02,02,750	22,08,94,139
	d) Debit balances in Sponsored Fellowships & Scholarships	-	14,03,982
	e) Grants Receivable - Plan	-	20,00,00,000
9	Others receivable		
	a) PF Withdrawals	80,000	-
	b) Income Tax Refund - AY 2013-14	65,20,670	-
	c) Income Tax Refund - AY 2016-17	49,42,356	49,42,356
	d) Income Tax Refund - AY 2017-18	17,45,596	-
	e) Service Tax	26,64,676	-
	TOTAL (1 to 9)	90,23,52,612	1,05,33,53,075

**Note:** If revolving funds have been created for House Building, Computer and Vehicle advances to employees, the advances will appear as part of Earmarked/Endowment Funds. The balance against these interest bearing advances will not appear in this schedule.



#### **Academic Receipts**

	PARTICULARS	AS ON 31/03/2017	AS ON 31/03/2016
		₹	₹
1	Tuition Fee	6,46,85,533	6,72,87,665
2	Hostel Fee	2,01,56,519	1,98,06,570
3	Thesis Fee	15,45,500	14,28,000
4	Hostel Establishment	1,41,13,841	4,84,610
5	Other Students Receipts	7,47,517	9,96,570
6	Computer Usage Charges	5,05,494	5,05,461
	TOTAL	10,17,54,404	9,05,08,876



#### Plan and Non-Plan

PARTICULARS	PLAN	NON PLAN	TOTAL
	₹	₹	₹
Balance B/f as on 01.04.2016	17,42,91,885	(8,23,18,433)	9,19,73,452
Add: a) Grants released during the year	1,20,54,00,000	3,02,52,00,000	4,23,06,00,000
b) State Govt. Grants	-	10,000	10,000
c) Academic & Other Receipts utilised for Non Plan (Schedule - 9 & 13)	-	15,59,86,617	15,59,86,617
TOTAL	1,37,96,91,885	3,09,88,78,184	4,47,85,70,069
Less: Utilised for Capital Expenditure (A)	75,89,36,443	-	75,89,36,443
Less: Utilised for Revenue Expenditure (B)	61,66,10,016	3,08,69,11,455	3,70,35,21,471
Less: Prior Period Expenditure	-	73,09,707	73,09,707
BALANCE C/F (C) AS ON 31.03.2017	41,45,426	46,57,022	88,02,448

- A: Appears as addition to Capital Fund as well as to Fixed Assets during the year.
- **B:** Appears as income in the Income & Expenditure Account.
- **C:** (i) Unspent Balance of ₹ 41,45,426/- under Plan Carried over to Current Liabilities in the Balance Sheet and will become O/B for 2017-18.
  - (ii) Unspent Balance of ₹ 46,57,022/- under Non-Plan Carried over to Current Liabilities in the Balance Sheet and will become O/B for 2017-18.



#### **Income from Investments**

DADTICIII ADC	EARMARKED/ ENDOWMENT FUNDS		OTHER INVESTMENTS	
PARTICULARS	CURRENT YEAR	PREVIOUS YEAR	CURRENT YEAR	PREVIOUS YEAR
	₹	₹	₹	₹
1. Interest				
a) On Government Securities	12,11,23,825	6,76,28,750	-	-
b) Other Bonds/Debentures	-	-	-	-
2. Interest on Term Deposits	28,69,59,969	27,63,92,876	34,67,95,365	28,57,35,294
Income accrued but not due on Term     Deposits/Interest bearing advances to     employees	-	-	-	-
4. Interest on Savings Bank Accounts	36,43,139	12,51,374	-	-
5. Others (Financial Institutions/PSUs)	47,62,39,782	40,02,31,096	-	-
TOTAL	88,79,66,715	74,55,04,096	34,67,95,365	28,57,35,294
Transferred to Earmarked/ Endowment Funds	88,79,66,715	74,55,04,096	-	-
Balance	Nil	Nil	-	-



#### **Interest Earned**

PARTICULARS	CURRENT YEAR	PREVIOUS YEAR
	₹	₹
1. On Savings Accounts with Scheduled Banks - Funds	36,43,139	12,51,374
2. On Loans		
a) Employees/Staff	-	-
b) Others	-	-
3. On Debtors and Other Receivables	-	-
TOTAL	36,43,139	12,51,374

#### Note:

- 1. The amount against item 1, in respect of bank accounts of earmarked/endowment funds is dealt with in Schedule 11 (First Part) and Schedule 2.
- 2. Item 2(a) is applicable only if revolving funds have not been constituted for such advances.



#### **Other Income**

	PARTICULARS	2016-17	2015-16
		₹	₹
1	Recovery from Staff	49,29,680	54,59,145
2	Guest House Charges	44,94,102	46,09,564
3	Centage on Stores	3,81,747	2,45,256
4	Recovery of Water Charges on Contracts	1,01,964	-
5	Supply of Animals from CAF	4,01,702	4,59,880
6	Licence Fee from Outside Agencies	18,95,538	5,53,402
7	Auction Sale Proceeds	52,90,921	1,36,159
8	Subscription received for IISc Journals	1,68,900	4,22,400
9	Miscellaneous	3,39,57,445	3,33,98,690
10	Interest on Mobilisation Advance	10,090	3,64,020
11	Overheads	-	2,50,00,000
12	Royalty	42,664	65,494
13	Interest on Electricity Deposit	25,57,460	13,85,709
14	I.P. Cell	-	3,61,547
	TOTAL	5,42,32,213	7,24,61,266



#### **Prior Period Income**

	PARTICULARS	2016-17	2015-16
		₹	₹
1	Academic Receipts	-	-
2	Income from Investments	-	-
3	Interest Earned	-	-
4	Other Income	-	2,96,002
	TOTAL	-	2,96,002



# Staff Payments & Benefits (Establishment Expenses) - Non Plan

PARTICULARS		2016-17	2015-16
		₹	₹
1	Pay & Allowances (Academic Departments/Centres)	1,27,28,53,498	1,23,63,19,192
2	Pay & Allowances (Administrative Units)	9,77,70,257	10,57,26,846
3	Leave Travel Concession	2,12,08,703	1,81,99,806
4	Bonus	18,55,257	17,41,275
5	a) Pension and Retirement Benefits	70,71,94,107	60,65,15,505
	b) Pension Arrears (01/01/2006 to 23/9/2012)	-	8,18,58,524
6	Contribution to Provident Fund & Pension Fund	3,26,92,366	2,78,27,605
7	DLI & Composite Travel Grant	1,20,000	-
8	CPDA	3,37,83,522	3,59,14,465
9	Man Power & Job Contract	15,34,37,787	11,93,15,033
10	Children Education Allowance	38,42,965	-
11	Medical Reimbursement	4,92,51,043	4,75,16,109
	TOTAL	2,37,40,09,505	2,28,09,34,360



#### Academic and Working Expenses - Non Plan

	PARTICULARS		2015-16
		₹	₹
1	Working Expenses	15,95,14,714	16,45,94,186
2	General Academic & Research Provisions	96,59,404	90,17,349
3	Annual Repairs & Special Repairs (Estate Maintenance)	4,99,02,265	3,35,63,830
4	Administration	2,38,80,572	1,91,06,609
5	Electricity Charges	33,33,74,506	29,36,86,301
6	Water Charges	7,20,68,769	8,16,19,619
7	Auditors Remuneration	8,68,200	13,53,650
	TOTAL	64,92,68,430	60,29,41,544



#### **Significant Accounting Policies**

- 1 Revised Format of Accounts for Central Educational Institutions (CEIs) as prescribed by MHRD has been adopted. The new system of Accounting & Financial reporting as per MHRD Letter No.29-4/2012-IFD dated 17/04/2015 has been implemented.
- 2 Grants from the Ministry are accounted for on accrual basis. Grants utilized for revenue expenditure are shown as revenue income in the Income & Expenditure Account.
- 3 Capital Fund additions include the amounts appropriated out of Plan, Non-Plan and Project grants for capital expenditure, and are appropriately depicted in the Annexure to the Assets Schedule.
- 4 Unspent Balance under Plan & Non Plan are carried forward and depicted under Current Liabilities in the Balance Sheet.
- 5 Endowment funds & Earmarked funds for specific purposes, are shown in the Schedule for Endowment and Earmarked funds. All receipts, including interest earned and payments from these funds are shown directly as credit or debit to the funds.
- 6 The Academic Receipts like Tuition Fees, Guest House Charges, and other internal resources are taken into account on cash receipt basis.
- 7 The Donations received by the Institute have been credited to the Corpus. In addition to donations, interest on corpus fund investments and 5% of the Fees of CCE courses are credited to Corpus.
- 8 For the year 2016-17, depreciation has been provided on Written Down Value Method at the following rates as per MHRD Format

1.	Buildings	- 2%
2.	Plant & Machinery	- 5%
3.	Office Equipment	- 7.50%
4.	Laboratory & Scientific Equipment	- 8%
5.	Audio Visual Equipment	- 7.50%
6.	Furniture & Fixtures & Fittings	- 7.50%
7.	Computers & Perpherals	- 20%
8.	Vehicles	- 10%
9.	Books & Scientific Journals	- 10%
10.	Computer Software	- 40%
11.	E-Journals	- 40%
12.	Sports Equipment	- 8%

Full Depreciation is provided on additions during the year.

Individual assets valued upto ₹ 10,000/- are treated as fully depreciated and charged as expenditure during the same financial year.

- 9 All Investments are valued at cost.
- 10 **Fund for Applied Research:** 40% of Technical & Professional fee towards Consultancy, Test Projects, and Interest earnings are credited to this fund.



- **Prizes, Medals & Endowments Fund:** The amounts are received from Agencies/Institutions/Individuals as Corpus and are for specific purpose like Scholarships, Chair, & Medals. The payments are made out of the annual interest earnings.
- **Fund for House Building Advance:** This operates as a revolving fund for loans given to staff for purpose of construction of houses. The recovery towards loan and interest are credited back to this fund.
- **Tata Trust Fund for Housing:** The interest earned on the corpus amount of ₹ 50.00 lakhs given by the Tata Trust are used to provide interest subsidy for loans taken by staff towards construction of Houses and procurement of vehicles. The recoveries of loan and interest earned are credited to the fund.
- **Sir Dorabji Tata Trust Revolving Fund:** The amount of ₹ 50.00 lakhs from Sir Dorabji Tata Trust is meant for grant of Loans to low paid staff for purchase of housing sites. Recoveries of loan & interest are credited back to the fund.
- **Research & Innovation Fund:** For the year 2016-17 excess of Income over expenditure and accrued interest on RIF investments are credited to RIF. 32% of the Royalty & Technology Transfer Fee received from ABETS is also credited to RIF. The amounts are to be used for development activities of the Institute as laid down by the Council.
- **Amenities Fund:** The fund is created out of amounts collected from the students and Interest Earnings and to be utilised for improvements to the Hostel & Messes and student related expenditure.
- **Tata Welfare Trust CCS:** An amount of ₹ 50.00 lakhs was given by the Tata Trust as corpus and the interest earnings are used for welfare activities of the staff under Centre for Counselling & Support.
- **Students Emergency Relief Fund:** The amounts are contributed by students for meeting unforeseen emergencies like medical expenses, etc., of students.
- **Students Aid Fund:** The fund is generated from the students contribution for providing financial assistance to students as recoverable loans.
- **IISc Centenary Fund:** This fund was created during 2007-08 as part of Centenary Year. The interest earnings on investments are being credited to this fund.
- 21 Inventory of materials and chemicals in Central Stores are valued on weighted average basis.
- 22 Assets created out of funds of sponsored projects, where the ownership of such assets vests with the Institute, are merged with the Fixed Assets of the Institute. Depreciation is charged at the rates applicable to the respective assets.
- 23 The overheads on projects has been accounted as income in full for the year, irrespective of the percentage of completion of the project.



#### **Contingent Liabilities and Notes to Accounts**

- 1 The previous year figures have been adjusted in the current year's Statements of Accounts, in order to make the figures comparable in the Revised Accounting formats for Central Educational Institutions (CEIs).
- 2 The Institute's Provident Fund has been recognized under Section 8 (2) of the Provident Fund Act 1925.
- 3 The Income of the Institute is exempt from Income Tax under the provision of Section 10(23C) (iiiab) of the Income Tax Act. Hence, no provision has been made for Income Tax.
- 4 Contributions/donations to the Indian Institute of Science are exempted under Section 35(1) (ii) of the Income Tax Act.
- 5 The Institute is exempted from the provisions of the Foreign Contribution Regulation Act 1976 as per Govt. of India, Ministry of Home Affairs letter No.II/21022/14(3)/94-FCRA.I Dated 23rd December 1994.
- 6 The Institute has obtained an actuarial valuation of retirement benefits for the period ended 31st March 2017. The liability on retirement benefits, as on 31/03/2017 works out to ₹ 71,75,45,265/- towards leave salary, ₹ 63,41,54,454/- towards gratuity and ₹ 6,87,36,78,301/- towards pension. This has not been provided for, since MHRD is fully funding annually for retirement benefits as per Govering Council Resolution.
- 7 The value of Fixed Assets does not include the value of Houses and Landed property in the city of Mumbai which are vested with the Trustees of the Board of Management of Bombay Properties registered under the Charitable Endowments Act 1890. The Trust manages the property and the net amount is transferred to the institute.
- 8 An amount of ₹ 12,41,450/- being the Investments held by Charitable Endowments, Mumbai, transferred by the Board of Management of the Bombay Properties of the Institute, has not been reflected in the Investment Register.
- 9 Provision for Audit Fee has been made in the books of accounts for the financial year 2016-17 on the basis of payment of audit fee for the financial year 2015-16 to Principal Director, CAB, Karnataka, Bangalore.
- 10 As on 31/03/2017 the Institute is holding 194 Indian Patents in force and 138 Foreign Patents in force. The patents held by IISc are not valued since they are research patents and expenditure incurred is being charged off to the respective projects. Patent is only incidental to the research activity.
- 11 The Institute is exempted from deducting at source, the sales tax / VAT in respect of amounts payable by it towards any works contract vide letter No.KSA-CR-341/02-03, from the Office of the Commissioner of Commercial Taxes.
- 12 Payments towards insurance premium including medical insurance which will spread over to subsequent financial year and AMC on various types of equipments which has been procured on various dates during the financial year which normally spreads over to two financial years, is charged to final head, since these are small amounts and not treated as "paid in advance".
- 13 Some of the agencies have deducted tax at source against the Institute PAN, even though the income of the Institute is exempt from Income Tax under Section 10 (23C) (iiiab) of the Income Tax Act. A sum of ₹ 17,45,596/- being TDS as per 26AS for the financial year 2016-17 is due from the Income Tax Department to be claimed as refund by filing IT returns for the assessment year 2017-18, after certification of annual accounts by the C&AG.



- 14 The Institute obtained Income Tax Refund with interest, for the assessment year 2013-14 amounting to ₹ 65,20,670/- (along with interest) after filing revised Income Tax returns as per 26-AS.
- 15 The Institute is exempt from payment of KVAT on sale of application forms, prospectus and brochures, vide Notification No.FD 125 CSL 2014 Dated 17th December 2015 issued by the Karnataka Government.
- 16 An amount of ₹ 50,45,992/- has been credited to Miscellaneous Receipts being the unidentified receipts upto 31st March 2015 during the financial year 2016-17.
- 17 For the year 2016-17, depreciation has been provided on Written Down Value Method at the following rates as per MHRD Format

1.	Buildings	- 2%
2.	Plant & Machinery	- 5%
3.	Office Equipment	- 7.50%
4.	Laboratory & Scientific Equipment	- 8%
5.	Audio Visual Equipment	- 7.50%
6.	Furniture & Fixtures & Fittings	- 7.50%
7.	Computers & Peripherals	- 20%
8.	Vehicles	- 10%
9.	Books & Scientific Journals	- 10%
10.	Computer Software	- 40%
11.	E-Journals	- 40%
12.	Sports Equipment	- 8%

- 18 As per the decision of the Governing Council Meeting held in March 2013, accrued interest has been credited to respective projects at the savings bank account rate of 4% from the financial year 2014-15, only in cases where the agencies demanded interest.
- 19 Institute receives overheads on Consultancy Projects. 90% of the overheads are treated as Income and accounted under Income & Expenditure and the balance 10% remains in the project for use and is treated as "Current Liabilities".
- 20 The existing accounting software calculates the accrued interest on simple interest method. Few agencies are computing interest on compounded basis and the difference between the compounded and simple interest has been accounted on actual basis.
- 21 Figures in brackets indicate negative balances.
- 22 The demand of ₹ 70.72 lakhs towards payment of KVAT has not been pursued by the Dept.of Commercial Taxes, GOK, since the Govt. of Karnataka has exempted the Institute vide Notification No. FD 125 CSL.2014 Dated 17th December 2015
- 23 Precious metals are procured by research departments on the basis of requirement. However, these are not quantified/valued, as the same has been treated as non stock item. The physical verification of stock of precious metals is being carried out.
- 24 Since separate Balance Sheets have been prepared for Provident Fund, New Pension Scheme (NDCPS), and Mutual Benefit Fund, the same do not constitute part of the Main Accounts of the Institute.



# Receipts And Payments Account for the year ended 31.3.2017

RECEIPTS		2016-17	PAYMENTS		2016-17
		₹			₹
1	Opening Balance		I	PLAN & NON PLAN	
	a) i. Cash in hand - Main A/c	4,47,163		a) Plan	20,37,360
	ii. Cash in hand - CSSP	6,36,969		b) Non Plan	67,69,51,820
	b) Bank Balances-Current A/c		II	Internal Resources	8,75,01,538
	i. State Bank of India, IISc Campus	3,00,09,698	III	Payments against Earmarked Funds	8,79,69,831
	ii.Canara Bank	5,626	IV	Corpus Fund	-
	a) Savings Bank A/cs	36,70,75,668	V	Payments against Projects/ Others	74,82,80,200
	b) Bank A/cs - CSSP	35,01,39,263	VI	Sponsored Fellowships & Scholarships	22,94,151
	iii. Franking Machine	1,50,458	VII	Deposits, Advances, & Sr.Creditors-Suppliers	19,80,96,54,085
	TOTAL - I	74,84,64,845		TOTAL - I TO VII	21,41,46,88,985
II	a) Grants Received (Plan & Non Plan)	4,23,06,00,000	VIII	Closing Balance	
	b) Receipts - Non Plan	41,96,37,640		a) i. Cash in hand - Main A/c	3,63,832
	c) Receipts - Plan	11,24,801		ii. Cash in hand - CSSP	6,23,368
III	Internal Resources	45,92,29,309		b) Bank Balances-Current A/c	
IV	Receipts against Earmarked Funds	2,21,23,29,542		i. State Bank of India, IISc Campus	32,24,566
V	Corpus Fund	4,00,01,000		ii. Canara Bank	36,566
VI	Receipts against Projects/Others	1,66,80,45,972		a) Savings Bank A/cs	26,96,26,335
VII	Sponsored Fellowships & Scholarships	20,11,71,111		b) Bank A/cs - CSSP	44,41,43,413
VIII	Deposits & Advances	10,79,71,44,546		iii. Franking Machine	2,197
IX	Fixed Assets	1,35,49,60,496			
	TOTAL - II TO IX	21,38,42,44,417		TOTAL - VIII	71,80,20,277
	GRAND TOTAL	22,13,27,09,262		GRAND TOTAL	22,13,27,09,262



#### Audit Report 2016-17

# SEPARATE AUDIT REPORT OF THE COMPTROLLER AND AUDITOR GENERAL OF INDIA ON THE ACCOUNTS OF THE INDIAN INSTITUTE OF SCIENCE, BANGALORE FOR THE YEAR ENDED 31<sup>ST</sup> MARCH 2017

We have audited the attached Balance Sheet of Indian Institute of Science, Bangalore as at 31 March 2017 and the Income & Expenditure Account / Receipts & Payment Account for the year ended on that date under Section 20(1) of the Comptroller and Auditor General's (Duties, Powers and Conditions of Service) Act, 1971. The audit has been entrusted from 2012-13 to 2016-17. These financial statements are the responsibility of the Institute's management. Our responsibility is to express an opinion on these financial statements based on our audit.

- 2. This Separate Audit Report contains the comments of the Comptroller and Auditor General of India (CAG) on the accounting treatment only with regard to classification, conformity with the best accounting practices, accounting standards and disclosure norms, etc. Audit observations on financial transactions with regard to compliance with the Law, Rules and Regulations (Propriety and Regularity) and efficiency-cum-performance aspects etc., if any, are reported through Inspection Reports / CAG's Audit Reports separately.
- 3. We have conducted our audit in accordance with auditing standards generally accepted in India. These standards require that we plan and perform the audit to obtain reasonable assurance about whether the financial statements are free from material mis-statements. An audit includes examining on a test basis, evidences supporting the amounts and disclosure in the financial statements. An audit also includes assessing the accounting principles used and significant estimates made by management, as well as evaluating the overall presentation of financial statements. We believe that our audit provides a reasonable basis for our opinion.

#### 4. Based on our audit, we report that:

- i) We have obtained all the information and explanations, which to the best of our knowledge and belief were necessary for the purpose of our audit.
- ii) The Balance Sheet and Income & Expenditure Account/Receipt & Payment Account dealt with by this report have been drawn up in the format prescribed by the Government of India, Ministry of Human Resource Development.



- iii) In our opinion, proper books of accounts and other relevant records have been maintained by the Institute in so far as it appears from our examination of such books.
- iv) We further report that:

#### A. BALANCE SHEET

#### (i) Corpus/Capital Fund (Schedule 1)-Rs. 1952.76 Crore

As per the new system of accounting and financial reporting prescribed by MHRD (MHRD Format), the Premium on Investments was to be amortized over the period of Investment. However, the premium of Rs 8,62,544/- and Accrued interest of Rs.42,87,945/-was set off in the Corpus Fund leading to understatement of Corpus fund by Rs. 51,50,487/-. Further, the Premium on Investment (Asset) and Accrued Interest (Asset) also stands understated to the said extent.

#### (ii) Current liabilities & Provisions (Schedule 3)-Rs. 663.13 Crore

- (a) The security charges of Rs.41, 25,012/- for the month of March 2017 were not included resulting in understatement of Current Liabilities and Academic and Working Expense to the said extent.
- (b) The liability for Rs. 822,53,78,020/-, being gratuity payable on death/retirement of employees, superannuation and accumulated leave encashment was not included, as required under MHRD Format, but for a disclosure to this effect in Notes on accounts. This resulted in understatement of Provisions (Current Liabilities) and Establishment expenses (Income and Expenditure Account) to that extent.

#### (iii) Fixed Assets (Schedule 4)

- (a) As per MHRD Format, any expenditure incurred (application fees, legal expenses etc.) for obtaining Patents will form part of Intangible Assets in the Balance Sheet. But, the same was wrongly charged off to the respective projects (Note 10-Schedule 18).
- (b) In contravention of the method prescribed in the MHRD format, depreciation was calculated on Net block value of assets by adopting written down value method instead of Straight-line method.



#### (iv) Current Assets (Schedule 7)-Rs. 624.67 Crore

Discrepancies to the extent of Rs.61,96,026/-were noticed in closing stock reported as per the departmental records and as shown in accounts. In the absence of reconciliation, the correctness of accounts could not be ensured.

#### (v) Loans, Advances and Deposits (Schedule 8)-Rs. 90.24 Crore

- (a) (i) BESCOM Deposits were shown atRs. 2,05,76,044/- in accounts as againstRs. 2,69,79,313/- as perEstate Office records.
  - (ii) The Deposits made with BSNL/BWSSB needs to be ascertained and included in accounts.

In the absence of the above, the correctness of accounts could not be ensured.

- (b) Discrepancies to the extent of Rs.252934/- were noticed under Advance to Employees (LTC and Travel) as per the records of Bills section and as shown in accounts. In the absence of reconciliation, the correctness of accounts could not be ensured.
- (c) Pre-paid expenses of Rs. 78.33 lakh (towards insurance) pertaining to the period April 2017 to July 2017 were wrongly accounted as expenditure for the year 2016-17 in violation of MHRDFormatguidelines by making a disclosure in notes on accounts. This resulted in understatement of Loans, advances and deposits and overstatement of Academic and working expenses (Income and Expenditure Account) by Rs.78.33 lakh.

#### B. INCOME & EXPENDITURE ACCOUNT:

- I. INCOME
- (i) Project Earnings -Rs 12.90 Crore.
- a) The income of Rs.1104712/- earned for the month of March 2017 on Consultancy Project was not included resulting in understatement of Income and understatement of current assets to that extent.
- b) The Institute receives overheads on consultancy projects, but only 90 percent of overheads were treated as income earned and the balance 10 percent was shown under "Current Liabilities" (note 19 to Schedule 18) in violation of MHRD format of accounting guidelines. This resulted in understatement of Income and overstatement of Current Liabilities by Rs.1297957/-.



#### (ii) Other Income (Schedule 9)

In contravention of MHRD Format, Tuition fee receipts were accounted on cash basis instead of on accrual basis.

- (iii) The following issues were not in agreement with the MHRD Format
- a) Grants/Subsidies-Irrevocable grants received (Schedule 10)
  - i. The previous year figures were not shown.
  - ii. The Grants reported under "Utilized for Revenue Expenditure (B)" Rs.3703521471/- whereas Rs. 3554834561/-was shown as "Grants from GOI- Plan & Non Plan" in the Income and Expenditure Account.
- b) The opening balances of MHRD grants reported as per Statement of Detailed Transactions - Rs.6,16,78,00,000/- whereas Rs.91973452/was shown in the Schedule 10 of Balance Sheet.
- c) Income from Investments (Schedule 11)
  The total of Income from Investments (Earmarked/Endowment Funds)
  was Rs.88,79,66,715/- whereas Rs. 34,13,17,081/- was shown as
  Income from Investments plus Accrued interest on investments plus
  interest on Savings Bank Accounts in Schedule 2/2A.

#### II. EXPENDITURE

i) Depreciation – Rs 104,37,59,600/-

The assets such as Electrical Installation (Rs.51295564/-), Furniture &Fittings (Rs.3930906/-), Plant & Machinery (Rs.2800797/-), DG sets (Rs.8792013/-) were wrongly classified under "Buildings" resulting in understatement of the Depreciation by Rs.3263397/- and overstatement of Fixed Assets.

- ii) Contingent liabilities and notes on accounts (Schedule 18):
  - a) The above does not include the following disclosures as required under MHRD Format:
  - i.The details of hostel running expenses should be disclosed separately in the notes to the Income and Expenditure Account
  - ii. Accounting treatment of Fellowships and Scholarships
  - iii. Claims against the Entity not acknowledged as debt



- iv. Guarantees and Letters of Credit outstanding
- v. Commitments on capital account not provided for
- vi. Related Party Disclosure
- vii. Court cases pending against Entity
- viii. Full details of assets acquired out of sponsored project funds during the current financial year. Out of above, full details of assets where sponsor has stipulated a condition that the ownership in those assets vests in the sponsor.
- ix. Expenditure in Foreign currency
- x. Accounting treatment of sponsored projects/Schemes/Programmes (Receipts and expenditure) and income from such schemes (Overhead recoveries, institutional charges/project management fees etc).
  - b) Further, the following disclosures were not made:
- i. The Institute has not made any age wise analysis of Deposits (Rs 8,03,50,465/-reported in Schedule 3 Current Liabilities under the head "Deposits Others) and taken action to forfeit the outstanding and unclaimed deposits lying for more than 3 years as required under Rule 189 of Receipt & Payment Rules 1983.
- ii. Rs.1,13,41,402 was refunded to the Institute by the Income Tax Department consequent to the orders received from the Income Tax Appellate Tribunal Bangalore. However, the IT Department has again preferred an appeal against the appellate tribunal orderduring 2015-16.

#### C. GENERAL:

The net effect of the preceding paras is that assets are understated by Rs 62.54 lakhs and liabilities by Rs. 8404.22 lakhs.

#### (i) Designated/Earmarked/Endowment Funds (Schedule 2 & 2A)

The balances of Designated/Earmarked/Endowment Funds (which is represented on the Assets side by Bank balance, Investments and Income accrued but not due etc.,) were not shown separately in a table below the main schedule as per MHRD format.

(ii) Separate Sub Schedules indicating Opening balance, expenditure and closing balance for each Sponsored Project and Sponsored Fellowships and Scholarships were not drawn as required by MHRD format.



- (iii) Audit could not ensure the correctness of unadjusted control accounts for Rs 112,44,756/- (Deposit from Staff Others Rs. 76,75,258/- and Sundry Creditors- For others Rs 35,69,498/-), in the absence of any particulars of transactions and period. Prudence to continue such unadjusted amounts over the years needs to be re-considered.
- (iv) In the absence of details for the Statutory Deposit of Rs 1,39,63,980/(collected from students at the time of admission to Institute), the Prudence to continue such unadjusted Deposits over the years in the Accounts needs to be reexamined.

#### (v) Fixed Assets (Schedule 4):

As required under MHRD Format, the Fixed Assets were not exhibited in separate schedules (Gross Block, Depreciation and Net Block for Plan Assets, Non Plan Assets and Others).

- (vi) Investments from Earmarked/Endowment Funds Rs 10,77,48,56,531/(Schedule-5)
- (a) As required under MHRD Format, the Investments made were not classified into Long Term or Short Term along with their quoted market value.
- (b) MHRD Format stipulates maintenance of a separate SB Account for every Fund earmarked for specific purpose and a SB Account for all the Endowment funds. However, the instituted has maintained only four savings bank accounts as against 13 Designated/Earmarked Funds and no separate SB Account was maintained for Endowment Funds.

#### E. GRANTS-IN-AID

Out of the total Grants of Rs 447.85 crore (including previous year balance of Rs 9.19 crore), the Institute utilized a sum of Rs 446.97 crore, leaving a balance of Rs 0.88 crore unutilized as of 31<sup>st</sup> March 2017.

v) We report that the Balance Sheet and Income & Expenditure Account/Receipt & Payment Account dealt with by this report are in agreement with the books of accounts.



- vi) In our opinion and to the best of our information and according to the explanations given to us, they said financial statements read with the Accounting Policies and Notes on Accounts and subject to the matters mentioned in Annexure to this Audit Report, give a true and fair view in conformity with accounting principles generally accepted in India.
  - a. In so far as it relates to the Balance Sheet, of the state of affairs of the Indian Institute of Science, Bangalore as at 31 March 2017 and
  - b. In so far as it relates to Income & Expenditure Account of the deficit for the year ended on that date.

For and on behalf of the C&AG of India

PRINCIPAL DIRECTOR OF AUDIT (CENTRAL)

Place: Bengaluru

Date: 27th September 2017



#### Annexure

#### 1. Adequacy of Internal Audit System:

The Internal Audit Department of the Institute is adequate. Internal audit wing of the Indian Institute of Science deals with all matters relating to local purchase orders, foreign purchase orders, rate contracts entered into by the Institute, verification of utilization certificates and audit of man power bills (security, housekeeping etc.). Further TA bills, LTC claims, civil works and CCMD (Campus Management Department) are also seen. Service matters relating to Group A,B,C and D are also dealt with.

#### 2. Adequacy of Internal Control System:

The Internal Control System of the Institute is adequate. However, the Internal audit wing is excluded from the preparation of annual accounts. Further, there are no Chartered Accountants involved in the preparation of accounts.

#### 3. System of Physical Verification of Fixed Assets/Inventory:

Physical verification of Fixed Assets/Inventory is conducted annually but noncustodian stock/equipment are verified one third of the total stock in a year. Items like library books/journals are physically verified biennially. Stock verification for the period 2014-16 is in progress as on date (July 2017).

#### 4. Regularity in payment of statutory dues.

The Institute is regular in payment of all statutory dues.

Principal Director of Audit (Central)

Bangalore



#### **ANNEXURE - A**



### **Abstract Statement of Operations Under Plan Grants**

		OPENING BALANCE 01.4.2016		GRANTS RECEIVED		PAYMENTS	CLOSING BALANCE 31.3.2017		
P	ARTICULARS	DEBIT	CREDIT	DURING THE YEAR	TOTAL	DURING THE YEAR	DEBIT	CREDIT	
		₹	₹	₹	₹	₹	₹	₹	
1	Plan Grants	-	17,42,91,885	1,20,54,00,000	1,37,96,91,885	1,37,55,46,459	-	41,45,426	
	TOTAL	-	17,42,91,885	1,20,54,00,000	1,37,96,91,885	1,37,55,46,459	-	41,45,426	



	PARTICULARS	OPENING 01.04	BALANCE .2016	DEBITS DURING THE	CREDITS DURING THE	CLOSING 31.3.	
		DEBIT	CREDIT	YEAR	YEAR	DEBIT	CREDIT
		₹	₹	₹	₹	₹	₹
Α.	MINISTRY OF HUMAN RESOURCE DEVELOPMENT						
1	Indo-French Cyber University Project @ DISC IISc	-	6,72,827	-	-	-	6,72,827
2	a) National Programme for Technology Learning - Phase II	-	49,97,295	1,19,63,668	70,00,000	-	33,627
	b) National Programme for Technology Learning - Phase IV	-	-	17,57,651	40,00,000	-	22,42,349
	c) NPTL Exam Invigilation Exp	-	-	82,053	-	82,053	-
3	Dev.of Synthesis of Biodiesel in Super critical Fluids	-	1,07,431	-	-	-	1,07,431
4	Guidance & Control co.op robotics with applnssurveillance	-	30,230	-	-	-	30,230
5	Dev. Of facility for Modelling Simulationprotec schemes	-	19,513	-	-	-	19,513
6	Crashworthiness & Occupant Safety design of Railway Vehicles	-	1,21,476	-	-	-	1,21,476
7	National Initiatives for setting up Design Innovation Centres	-	1,69,19,550	2,32,64,395	54,45,000	8,99,845	-
8	Biomolecular Interaction Studies - Biochemistry	-	2,16,742	-	-	-	2,16,742
9	National Design Innovative Network (NDIN)	-	-	-	75,00,000	-	75,00,000
10	Global Initiative Academic Network	-	-	25,000	25,000	-	-
11	Pandit Madan Mohan Malaviya National Mission on Teachers & Teaching	-	2,06,53,546	2,82,81,450	1,55,27,000	-	78,99,096
	TOTAL - A	-	4,37,38,610	6,53,74,217	3,94,97,000	9,81,898	1,88,43,291
В	ALL INDIA COUNCIL FOR TECHNICAL EDUCATION						
1	Award of Emeritus Fellows	-	7,15,638	-	-	-	7,15,638
	TOTAL - B	-	7,15,638	-	-	-	7,15,638
С	UNIVERSITY GRANTS COMMISSION						
1	Centre of Advanced Study						
	a) i) Dept. of Physics - Phase V	-	44,01,221	58,89,034	-	14,87,813	-
	ii) Infrastructure - III - Physics	-	39,975	-	-	-	39,975
	b) i) Dept. of Inorganic & Physical Chemistry (Upto Phase V)	-	1,34,769	-	-	-	1,34,769
	ii) Dept. of Inorganic & Physical Chemistry ( Phase VI)	-	2,54,600	9,66,671	-	7,12,071	-
	c) Dept. of Organic Chemistry - Phase IV	-	4,00,341	-	-	-	4,00,341



	PARTICULARS	OPENING I 01.04.		DEBITS DURING THE	CREDITS DURING THE	CLOSING 31.3.	
	TARTIOCEARS	DEBIT	CREDIT	YEAR	YEAR	DEBIT	CREDIT
		₹	₹	₹	₹	₹	₹
	d) i) Solid State & Structural Chemistry Unit - V	22,09,194	-	-	-	22,09,194	-
	ii) Solid State & Structural Chemistry Unit - Infrastructure IV	-	3,50,629	-	-	-	3,50,629
	e) i) Dept. of Biochemistry - VII	-	2,00,000	-	-	-	2,00,000
	ii) Dept. of Biochemistry - VIII	48,45,637	-	17,73,974	17,96,097	48,23,514	-
	f) Molecular Biophysics Unit - Phase VI	-	32,42,422	83,619	-	-	31,58,803
	g) Dept. of Electrical Engineering (Phase IV)	1,95,392	-	-	-	1,95,392	-
	h) Dept. of Civil Engineering - Phase IV	-	15,21,390	16,50,441	1,36,925	-	7,874
	i) i) Dept. of Materials Engineering - Infrastructure III	-	81,643	-	-	-	81,643
	ii) Dept. of Materials Engineering - Phase IV	10	-	-	10	-	-
	j) i) Dept.of Electrical Communication Engg.	-	21,280	-	-	-	21,280
	ii) Dept.of Electrical Communication Engg - Phase II	-	3,79,012	-	-	-	3,79,012
	k) Dept. of Computer Science & Automation - Phase II	9,97,097	-	40,73,235	13,83,294	36,87,038	-
	l) Dept. of Chemical Engineering	-	15,60,488	-	-	-	15,60,488
	m) i) Dept. of Mechanical Engineering	-	2,48,586	-	-	-	2,48,586
	ii) Dept. of Mechanical Engineering - Phase II	-	42,30,514	48,32,442	1,27,939	4,73,989	-
	iii) Dept.of Microbiology & Cell Biology - Phase II	35,60,217	-	11,47,214	34,01,824	13,05,607	-
	n) Dept. of Aerospace Engineering - Phase I	-	3,57,763	-	-	-	3,57,763
	o) Dept. of Mathematics - Phase I	40,24,975	=	-	39,60,779	64,196	-
2	Special Assistance Programme	-	-	-	-	-	-
	a) Dept. of Mol. Reproduction,Devel. & Genetics - Phase II	9,29,598	-	-	-	9,29,598	-
	b) SAP-UGC (Ph-I) Civil - Under Graduate Fellows	-	20	-	-	-	20
3	Award of Research Scientist `A'	-	6,08,035	-	4,39,006	-	10,47,041
4	Assist. for Course in Atmosp. Science at Post MSc Level	-	1,41,623	-	-	-	1,41,623
5	BSR Faculty Fellowship - Prof SV Bhat	-	14,915	-	-	-	14,915
6	BSR Faculty Fellowship - Prof Shukla, SSCU	2,70,086	-	60,000	4,74,181	-	1,44,095



	PARTICULARS	OPENING 01.04	BALANCE .2016	DEBITS DURING THE	CREDITS DURING THE	CLOSING 31.3.	
	TANTIOULANS	DEBIT	CREDIT	YEAR	YEAR	DEBIT	CREDIT
		₹	₹	₹	₹	₹	₹
7	a) Augumentation of Facility - Microbiology & Cell Biology	-	1,229	-	-	-	1,229
	b) Augumentation of Facility - Civil Engineering	-	408	-	-	-	408
	c) Augumentation of Facility - Physics	-	88	-	-	-	88
	d) Molecular Biophysics Unit	-	23,116	-	-	-	23,116
	TOTAL - C	1,70,32,206	1,82,14,067	2,04,76,630	1,17,20,055	1,58,88,412	83,13,698
D	DEPARTMENT OF SCIENCE & TECHNOLOGY						
1	NMR Research Centre (SAIF)	-	4,71,28,527	42,40,807	30,04,266	-	4,58,91,986
2	Setting up of an X-ray Facility for Structural Biology	-	2,61,094	-	-	-	2,61,094
3	Facility for Research in Technical Acoustics (FRITA)	1	-	-	-	1	-
4	Setting up of NMR Faci.for Biological Research under IRPHA.	-	47,93,029	-	-	-	47,93,029
5	Manpower Training Programme under ICOSER Project	-	1,31,597	-	-	-	1,31,597
6	Facility for Research in Low Temperature Physics	-	2,83,442	-	-	-	2,83,442
7	Centre for Ultrafast Applications	-	85,250	-	-	-	85,250
8	Dev.of state-of-the-art analytical Electron Microscopy Facility	-	12,81,076	-	-	-	12,81,076
9	Setting up of Facilities for res.using Solid State NMR @ IISc	-	4,82,180	-	-	-	4,82,180
10	Centre for Nano Technology - Nano Devices	-	28,799	-	-	-	28,799
11	DST-IISc Centenary Professorship	-	47,92,134	12,65,863	-	-	35,26,271
12	BOYSCAST Fellowship - Dr S Saravanan	-	23,694	-	-	-	23,694
13	SN Bose National Centre for Basic Sciences	-	45,136	19,381	40,000	-	65,755
14	Investigation & Improvement of Corrosion Wear Magnesium Alloys	-	60,046	-	-	-	60,046
15	Book Writing Scheme-Experimental Models in Biology	-	18,297	-	-	-	18,297
16	Facility for Protein X-Ray Crystal Design	-	42,80,744	48,73,752	-	5,93,008	-
17	FIST PROGRAMME	-	-	-	-	-	-
	Department of Instrumentation     (Phase II)	-	22,510	-	-	-	22,510
	2. Department of Physics (Phase III)	-	-	25,97,351	3,15,00,000	-	2,89,02,649



PARTICULARS	OPENING 01.04	BALANCE .2016	DEBITS DURING THE	CREDITS DURING THE	CLOSING 31.3.	BALANCE 2017
	DEBIT	CREDIT	YEAR	YEAR	DEBIT	CREDIT
	₹	₹	₹	₹	₹	₹
Dept of Inorganic & Physical     Chemistry (Phase II)	-	3,52,30,133	2,88,671	-	-	3,49,41,4
4. Department of Organic Chemistry (Phase III)	-	-	-	2,55,00,000	-	2,55,00,0
5. Department of Microbiology & Cell Biology (Phase III)	-	-	-	3,58,00,000	-	3,58,00,0
6. a) Molecular Biophysics Unit (Phase II)	27,72,438	-	-	-	27,72,438	
b) Molecular Biophysics Unit (Phase III)	-	-	-	3,85,00,000	-	3,85,00,0
7. Dept. of Mol.Reproduction & Dev. Genetics (Phase III)	-	2,65,00,000	2,52,12,916	2,92,514	-	15,79,5
8. Department of Chemical Engineering (Phase II)	-	19,27,582	-	-	-	19,27,5
9. Department of Civil Engineering (Phase III)	-	-	-	4,40,00,000	-	4,40,00,0
10. a) Department of Mechanical Engineering (Phase I)	-	20,46,149	-	-	-	20,46,
b) Department of Mechanical Engineering (Phase III)	-	-	-	2,41,00,000	-	2,41,00,0
11. a) Department of Materials Engineering (Phase I)	-	18,617	-	-	-	18,
b) Department of Materials Engineering (Phase III)	-	6,00,00,000	30,05,695	-	-	5,69,94,3
12. Centre for Theoretical Studies	-	1,87,648	-	-	-	1,87,6
13. Material Research Centre - (Phase II)	-	2,90,224	-	7,09,776	-	10,00,0
14. a) Solid State & Structural Chemistry Unit (Phase I)	-	18,245	-	-	-	18,2
b) Solid State & Structural Chemistry Unit (Phase II)	-	-	-	1,02,50,000	-	1,02,50,0
15. Centre for Atmosp & Oceanic Sciences (Phase II)	-	3,10,058	-	-	-	3,10,0
16. Electrical Communication Engineering	-	14,81,612	-	-	-	14,81,
17. Computer Science & Automation	-	24,701	-	-	-	24,
18. Aerospace Engineering - Phase II	-	17,45,373	-	-	-	17,45,
19. Centre for Ecological Sciences	-	1,01,39,630	1,00,04,392	1,30,508	-	2,65,
20. CPDM	-	13,18,229	11,85,239		-	1,32,
21. Electrical Engineering	-	-	3,34,984	2,95,00,000	-	2,91,65,
DST- SCIENCE ENGINEERING & RESEARCH BOARD						
Support to International Year of Chemistry	-	17,01,168	-	-	-	17,01,
TOTAL - D	27,72,439	20,66,56,924	5,30,29,051	24,33,27,064	33,65,447	39,75,47,9



	PARTICULARS	OPENING 01.04	BALANCE .2016	DEBITS DURING THE	CREDITS DURING THE	CLOSING 31.3.	BALANCE 2017
	TARTIOCEARS	DEBIT	CREDIT	YEAR	YEAR	DEBIT	CREDIT
		₹	₹	₹	₹	₹	₹
Ε	MINISTRY OF ENVIRONMENT & FORESTS						
1	Ecological Research & Training Centre	1,52,56,446	-	28,71,575	2,42,37,067	-	61,09,046
2	Western Ghats Ecology Expert Panel	-	1,51,678	-	-	-	1,51,678
	TOTAL - E	1,52,56,446	1,51,678	28,71,575	2,42,37,067	-	62,60,724
F	DEPARTMENT OF BIOTECHNOLOGY						
1	Interactive Graphics Based Molecular Modelling	-	2,38,454	7,58,718	6,750	5,13,514	-
2	Central Facility for Oligonucleotide Synthesis	-	56,820	-	-	-	56,820
3	DBT Workshop	-	11,512	-	-	-	11,512
4	Estt. Of Mirr Sites on PDB & GDBTech Mission	-	267	-	-	-	267
5	Centre of Excellence in Bioinformatics - Prof S Ram Kumar	-	36,62,622	30,30,555	1,04,741	-	7,36,808
6	Experimental & Computational Studies	-	4,54,968	-	-	-	4,54,968
7	Data Mining in Structural Bioinformatics	-	3,369	-	-	-	3,369
8	Distinguished Biotechnology Award 2004-05 - Prof Vijayan	-	5,225	-	-	-	5,225
9	IPS - BBR	-	360	-	-	-	360
10	DBT-IISc Partnership Programme Advanced Research	-	4,10,01,811	11,70,55,859	10,13,53,437	-	2,52,99,389
	TOTAL - F	-	4,54,35,408	12,08,45,132	10,14,64,928	5,13,514	2,65,68,718
G	DEPARTMENT OF INFORMATION TECHNOLOGY						
1	Advanced Technology Programme in Computer Networking	-	1,05,142	2,60,268	1,62,628	-	7,502
	TOTAL - G	-	1,05,142	2,60,268	1,62,628	-	7,502
н	MINISTRY OF DEFENCE						
1	Joint Programme between DRDL (DRD0) & IISc (Phase VI)	-	46,17,791	-	-	-	46,17,791
2	Coordinators of VI Specialist Panel	-	7,76,857	2,84,955	-	-	4,91,902
3	JATP- Phase VII	-	12,36,132	69,44,440	83,56,637	-	26,48,329
	TOTAL - H	-	66,30,780	72,29,395	83,56,637	-	77,58,022



	PARTICULARS	OPENING 01.04		DEBITS DURING THE	CREDITS DURING THE	CLOSING 31.3.	BALANCE 2017
		DEBIT	CREDIT	YEAR	YEAR	DEBIT	CREDIT
		₹	₹	₹	₹	₹	₹
ı	DEPARTMENT OF SPACE						
1	Design & dev.of fibre optic sensor for cryostage propellant management	-	265	-	-	-	265
2	Calibration of Cryo. Tempt. Sensor	-	1,45,391	=	-	-	1,45,391
3	a) Calibration & Thermal Cycling of Triplein nitrogen	-	4,46,288	5,47,433	3,50,000	-	2,48,855
	b) Calibration & Thermal Cycling of Triple Reduntant - Ph II	-	-	9,46,930	29,35,950	-	19,89,020
4	Thermoelectric Characterisation	-	-	9,04,635	14,57,395	-	5,52,760
5	Cryotreatment of IDLV Pressure Transducer Diaphragms	-	-	10,75,955	11,58,740	-	82,785
6	Calibration of Cryogenic Temp Phase II	-	6,62,683	12,09,274	17,79,778	-	12,33,187
	TOTAL - I	-	12,54,627	46,84,227	76,81,863	-	42,52,263
J	INDIAN NATIONAL ACADEMY OF ENGINEERING (INAE)						
1	INAE Visiting Fellow - VVS Sarma	-	28,000	-	-	-	28,000
2	INAE Distinguished Award - Prof S Ranganathan	-	1,20,000	-	-	-	1,20,000
3	INAE Distinguished Award - Prof N Viswanadham	39,164	-	-	-	39,164	-
4	INAE Young Engineer Awardee - Dr VV Srinivas	-	34,261	-	-	-	34,261
5	INAE Distinguished Technologist - Prof KT Jacob	83,923	-	-	-	83,923	-
6	INAE Satish Dhawan Chair - Prof Vikram Jarayam	-	17,98,381	17,98,381	-	-	-
7	INAE Distinguished Award - Prof ML Munjal	-	1,50,000	1,50,000	-	-	-
8	INAE Distinguished Award - Prof Chattopadhyay K, Mat. Engg	-	-	3,60,000	3,60,000	-	-
9	INAE Satish Dhawan Chair - Prof B Sundar Rajan	1,35,000	-	-	1,50,000	-	15,000
	TOTAL - J	2,58,087	21,30,642	23,08,381	5,10,000	1,23,087	1,97,261
K	NATIONAL ACADEMY OF SCIENCES, INDIA (NASI)						
1	NASI Platinum Jubilee Chair - Prof G Padmanabhan	-	17,43,722	5,06,118	4,47,447	-	16,85,051
2	NASI Platinum Jubilee Chair - Prof Alokanath Chakraborti	-	35,343	1,04,180	1,04,180	-	35,343
3	NASI Platinum Jubilee Chair - Prof Natarajan KA	-	1,77,000	1,40,000	-	-	37,000
4	NASI Sr. Scientist, Platinum Jubilee FShip - Prof Anil Kumar	-	3,72,365	2,64,711	-	-	1,07,654



	PARTICULARS		BALANCE .2016	DEBITS DURING THE	CREDITS DURING THE	CLOSING 31.3.	BALANCE 2017
	TARTIOGEARG	DEBIT	CREDIT	YEAR	YEAR	DEBIT	CREDIT
		₹	₹	₹	₹	₹	₹
5	NASI Sr.Scientist, Platinum Jubilee FShip - Prof Phoolan Prasad	-	3,80,896	3,70,111	11,515	-	22,300
6	NASI Sr.Scientist, Platinum Jubilee FShip - Prof J Gopalakrishna	-	6,85,362	6,27,474	8,58,384	-	9,16,272
7	NASI Sr.Scientist, Platinum Jubilee FShip - Prof S Ranganathan	3,44,994	-	3,18,900	7,20,000	-	56,106
8	NASI Hon. Scientist - Prof Alokanath Chakraborti	-	75,785	1,01,972	92,665	-	66,478
9	NASI Hon. Scientist - Prof Anil Kumar	-	-	2,007	1,00,000	-	97,993
10	NASI Hon. Scientist - Prof KA Natarajan	-	-	99,245	1,99,245	-	1,00,000
11	NASI Sr. Scientist, Platinum Jubilee FShip - Prof Saraswathi Visveshwara	-	3,11,500	4,47,145	3,58,500	-	2,22,855
12	NASI Sr.Scientist, Platinum Jubilee FShip - Prof SV Bhat	-	-	30,000	-	30,000	-
13	NASI Sr.Scientist, Platinum Jubilee FShip - Prof KT Jacob, Mat. Engg	-	4,60,000	4,20,000	-	-	40,000
	TOTAL - K	3,44,994	42,41,973	34,31,863	28,91,936	30,000	33,87,052
L	DEPARTMENT OF ATOMIC ENERGY (DAE)						
1	DAE: BRNS Sr.Scientist - Prof Anil Kumar, Physics	-	36,634	-	-	-	36,634
2	DAE: Raja Ramanna Fellowship - Dr G Ananthakrishna, MRC	-	37,689	-	-	-	37,689
3	DAE: Homi Bhabha Chair - Prof M Vijayan	-	8,16,605	-	-	-	8,16,605
	TOTAL - L	-	8,90,928	-	-	-	8,90,928
М	OTHERS						
1	Board of Management - Director's Discretion	-	3,69,22,295	18,48,842	54,17,097	-	4,04,90,550
2	GATE/JMET Examination	-	25,17,76,124	72,08,83,634	70,83,49,793	-	23,92,42,283
3	IISc Admissions	-	5,79,32,314	9,61,14,091	3,92,49,071	-	10,67,294
4	JEST Examination	-	15,259	-	-	-	15,259
	TOTAL - M	-	34,66,45,992	81,88,46,567	75,30,15,961	-	28,08,15,386
N	TATA TRUST						
1	Administrative Building	-	22,33,098	-	-	-	22,33,098
2	Annual Grant	-	10,00,000	-	-	-	10,00,000
	TOTAL - N	-	32,33,098	-	-	-	32,33,098



	PARTICULARS	OPENING 01.04	BALANCE .2016	DEBITS DURING THE	CREDITS DURING THE	CLOSING 31.3.	BALANCE 2017
	TANTIOULANS	DEBIT	CREDIT	YEAR	YEAR	DEBIT	CREDIT
		₹	₹	₹	₹	₹	₹
0	MICROSOFT RESEARCH INDIA (MSR)						
1	Special MNS Team Unrestricted Grant (ECE)	-	5,35,802	-	-	-	5,35,802
2	Outstanding Faculty/ Engineering Award	-	18,56,627	-	-	-	18,56,627
3	Unrestricted Fund - Shivani Agarwal, CSA	-	71,411	1,54,525	-	83,114	-
4	Travel Grant - Aditya Kanade, CSA	-	-	35,000	35,000	-	-
5	Unrestricted Travel Grant to Faculty of CSA	-	2,19,881	-	-	-	2,19,881
6	Visiting Travel Support & Internship	-	1,10,593	-	-	-	1,10,593
7	Unrestricted Grant - Udaya Kumar Reddy, CSA	-	27,53,189	17,72,657	-	-	9,80,532
8	Unrestricted Grant - Murali Krishna Ramanathan, CSA	-	67	-	-	-	67
9	Unrestricted Research Grant - Prof Vijay Natarajan, CSA	-	2,00,000	97,259	2,00,000	-	3,02,741
10	Unrestricted Research Grant - Prof Bhavana Kanukurthi, CSA	-	1,50,000	95,219	3,36,962	-	3,91,743
11	Unrestricted Grant - Prof KVS Hari, ECE	-	-	-	3,00,000	-	3,00,000
12	C Bhattacharya & Shivani Agarwal Grant, CSA	-	14,43,750	-	-	-	14,43,750
	TOTAL - 0	-	73,41,320	21,54,660	8,71,962	83,114	61,41,736
P	MISCELLANEOUS						
1	INSA Scientists						
	a) Honorary Scientists	-	93,580	1,37,191	1,99,138	-	1,55,527
	b) Prof SS Krishnamurthy	48,710	-	-	-	48,710	-
	c) Prof J Gopalakrishnan	-	6,031	-	-	-	6,031
	d) Prof G Ananthakrishna, MRC	-	1,16,667	-	-	-	1,16,667
	e) Prof Phoolan Prasad, Mathematics	-	53,448	-	-	-	53,448
	f) Albert Einstein Cent. Res - Prof Vijayan, MBU	-	12,02,521	29,61,498	15,42,519	2,16,458	-
	g) Prof Narinder Kumar Gupta, SERC	-	11	-	-	-	11
	h) Prof R Srinivasan, CAOS	-	37,084	-	-	-	37,084
	i) Prof SP Satyabala, CAOS	2,01,205	-	-	-	2,01,205	-
	j) Young Scientist - Dr Partha Pratim Mondal, IAP	-	3,09,189	1,75,234	-	-	1,33,955
	k) Young Scientist - Dr Abha Misra	19,392	-	25,000	5,00,000	-	4,55,608
	l) Prof A Jagannadha Rao, Biochemistry	-	25,683	25,162	-	-	521



	PARTICULARS	OPENING   01.04.		DEBITS DURING THE	CREDITS DURING THE	CLOSING   31.3.	
	TARTIOUEARS	DEBIT	CREDIT	YEAR	YEAR	DEBIT	CREDIT
		₹	₹	₹	₹	₹	₹
	m) Prof N Vishwanadham, CSA	-	1,41,789	4,18,358	2,90,000	-	13,431
	n) Prof ML Munjal, ME	49,437	-	2,35,218	2,90,000	-	5,345
	o) Prof SV Bhat, Physics	-	97,269	4,05,507	2,30,000	78,238	-
	p) INSA Nepal Academy of Sci. & Tech	-	-	1,10,000	1,10,000	-	-
	q) Prof S Ramasesha, SSCU	-	-	10,500	1,15,000	-	1,04,500
	r) Young Scientist - Dr Hari Sridhar, CES	-	-	3,12,000	4,86,750	-	1,74,750
	s) Sr. Scientist - Prof Durga Rao, MCB	-	-	2,67,265	4,60,000	-	1,92,735
	t) Sr. Scientist - Prof MRN Murthy, MBU	-	-	3,62,167	4,60,000	-	97,833
	u) Sr. Scientist - Prof Manju Bansal, MBU	-	-	2,40,000	3,06,667	-	66,667
2	NBHM Library Books	-	8,56,969	27,05,286	61,17,998	-	42,69,681
3	CSIR Emeritus Scientists						
	a) Prof KM Madhyasta	-	3,839	-	-	-	3,839
	b) Prof GSR Subba Rao	-	8,732	-	-	-	8,732
	c) Prof S Seshan	-	4,497	-	-	-	4,497
	d) Prof Manasa Chanda	-	20,021	-	-	-	20,021
	e) Prof DH Shastry, Materials Engineering	-	2,000	-	-	-	2,000
	f) Prof KS Gandhi, Chemical Engineering	-	85,248	-	-	-	85,248
	g) Prof SK Biswas, ME	-	1,25,833	-	-	-	1,25,833
	h) Prof MS Hegde, SSCU	2,38,817	-	-	-	2,38,817	-
	i) Prof DD Sharma	-	2,15,663	-	-	-	2,15,663
	j) Prof MS Shaila	-	95,453	-	-	-	95,453
	k) Prof Saraswathi Visveswara	4,98,451	-	-	-	4,98,451	-
	l) Prof SP Satyabala, CAOS	-	5,00,876	2,99,671	-	-	2,01,205
	m) Prof KV Ramanathan			2,46,926	5,40,000	-	2,93,074
4	Project Assessment & Review Committee (DRDL)	-	57,771	-	-	-	57,771
5	Maintenance of National Science Seminar Complex	-	1,10,70,402	95,00,333	1,19,25,235	-	1,34,95,304
6	Jt. Res. Prog. btn. IISc & TU/e on Polymer Sci & Tech.	-	10,20,608	-	-	-	10,20,608
7	YT Thathachari Prestigious Res. Award for Science - Prof SV Bhat	-	16,308	-	-	-	16,308
8	HPC Conference on Leadership Computing	-	5,522	-	-	-	5,522
9	Investigation of New Routes towards Tunable Particle	-	10,62,619	-	-	-	10,62,619
10	Yahoo Research, USA	-	7,83,640	-	-	-	7,83,640



	PARTICULARS	OPENING 01.04	BALANCE .2016	DEBITS DURING THE	CREDITS DURING THE	CLOSING 31.3.	BALANCE 2017
	.,,,,,,,,,,,,,,,,,,,,,,,,,,,,,,,,,,,,,,	DEBIT	CREDIT	YEAR	YEAR	DEBIT	CREDIT
		₹	₹	₹	₹	₹	₹
11	IG Sharma Memorial ARDB Chair	-	4,21,268	-	-	-	4,21,268
12	JNCASR Fellowships	-	78,600	-	-	-	78,600
13	YT Thathachari Prestigious Res. Award - Prof DN Rao	-	31,122	-	-	-	31,122
14	ABETS	-	12,87,068	10,00,000	-	-	2,87,068
15	ABETS - Royalty & Technology Transfer Fee	-	90,17,618	66,71,291	16,71,549	-	40,17,876
16	Maintenance of Centenary Visitors House	-	2,38,13,695	70,38,780	86,87,775	-	2,54,62,690
17	SN Bose - Prof Raghavendra Gadagkar	87,184	-	-	87,184	-	-
18	NT/SYNCHOTRAN 2004	-	21,041	-	-	-	21,041
19	High School Science Teachers Training Programme - III	-	53,01,786	1,09,06,017	3,00,00,000	-	2,43,95,769
20	Central Video Conferencing Facility (MCDES)	-	8,769	-	-	-	8,769
21	NKN Virtual Class room	-	6,92,318	-	-	-	6,92,318
22	MRC Auditorium Maintenance	-	30,000	30,000	-	-	-
23	Broadcom Foundation - Neelesh B Mehta	-	5,66,589	-	-	-	5,66,589
24	IBM Unrestricted Grant - Dr Aditya, CSA	-	14,13,698	-	-	-	14,13,698
25	Machine Learning Method - Shivani Aggarwal, CSA	-	44,918	-	-	-	44,918
26	IBM Faculty Award - Prof D Nagesh Kumar, CiE	-	1,57,608	21,652	-	-	1,35,956
27	Prof KP Abraham Memorial Fund	-	53,66,754	41,00,000	15,53,179	-	28,19,933
28	FEI Pvt Ltd	6,90,928	-	81,78,800	86,06,972	2,62,756	-
29	Brain Research Centre - Prathiksha Trust	-	1,54,86,612	1,19,13,320	-	-	35,73,292
30	Intel Research - Unrestricted Grant - Dr Chiranjib Bhattacharyya, CSA	-	3,50,000	-	-	-	3,50,000
31	a) Infosys Chair - Mathematics	-	-	12,51,197	12,51,197	-	-
	b) Infosys Chair - Physics	-	-	19,53,996	19,53,996	-	-
	c) Infosys Chair - Physics	-	=	19,53,996	19,53,996	-	-
32	Enhancing Infrastructure (Infosys Foundation)	-	1,56,10,699	70,78,840	1,61,25,000	-	2,46,56,859
33	K. Vaidyanathan Chair	4,60,245	-	29,95,398	25,48,083	9,07,560	-
34	Devlop of Adsorption Based Cooling Systems	-	90,093	1,57,500	1,72,500	-	1,05,093
35	Division of Electrical Sciences Initiative	-	2,12,770	3,24,369	3,80,000	-	2,68,401
36	Gymkhana Activities	-	12,47,482	41,39,117	48,67,581	-	19,75,946
37	Spectrum - Students Council	-	3,200			-	3,200



	PARTICULARS	OPENING 01.04	BALANCE .2016	DEBITS DURING THE	CREDITS DURING THE	CLOSING 31.3.	BALANCE 2017
		DEBIT	CREDIT	YEAR	YEAR	DEBIT	CREDIT
		₹	₹	₹	₹	₹	₹
38	Dev. Of Transgenic Silkworm - SERI Biotech Research Lab	-	29,633	2,12,043	4,30,000	-	2,47,590
39	Dr Muralikrishna Ramanathan - Google Research	-	12,23,179	-	-	-	12,23,179
40	Dr Chiranjib Bhattacharyya, Xerox Research	-	19,64,082	4,49,283	19,81,677	-	34,96,476
41	Dr Chiranjib Bhattacharyya, Flipkart	-	9,90,000	7,604	-	-	9,82,396
42	Dr Chiranjib Bhattacharyya, Amazon India	-	-	9,727	10,24,500	-	10,14,773
43	Dr Chiranjib Bhattacharyya, CICS	-	-	3,01,613	3,01,695	-	82
44	IMPRINT - Imprint Research Innovation	-	5,00,000	1,37,375	-	-	3,62,625
45	Fuel Efficient Wood Burning Devices - Earth Watch Institute	-	64,777	53,972	-	-	10,805
46	Ensure Promoting Energy - Earth Watch Institute	-	3,40,350	5,64,717	3,06,000	-	81,633
47	Dam Rehabilitation & Improvement project (CWC)	-	-	-	6,72,30,000	-	6,72,30,000
48	Qualcom Unerestricted Grant - Prof KVS Hari	-	-	99,069	26,96,093	-	25,97,024
49	IISc Young Scientist Fellow - Amazon Technology	-	-	-	25,00,000	-	25,00,000
50	Prof Ambedkar Dukkipatti - Pathpartner Technologies	-	-	-	7,00,000	-	7,00,000
51	Prof Ambedkar Dukkipatti - Accenture	-	-	_	6,56,022	-	6,56,022
52	Maintenance of Hoysala House - CCE	-	-	10,05,417	17,49,400	-	7,43,983
53	OCCaP	-	-	79,697	7,76,651	-	6,96,954
54	Renovation of Kendriya Vidyalaya - KV	-	-	-	10,00,000	-	10,00,000
55	Laboratory Experiments for Mini Science - KSCST	-	-	13,03,681	17,50,000	-	4,46,319
56	SB Interest Earnings	-	3,16,59,726	4,99,62,736	1,83,03,010	-	-
	TOTAL - P	22,94,369	13,60,44,728	14,23,38,523	20,48,37,367	24,52,195	19,87,01,398
	TOTAL - A to P	3,79,58,541	82,34,31,555	1,24,38,50,489	1,39,85,74,468	2,34,37,667	96,36,34,660

Net Credit Balance: ₹ 78,54,73,014/-(2015-16) Net Credit Balance: ₹ 94,01,96,993/- [2016-17]



### Investments - Prizes, Medals & Endowments Fund

AS ON 31-03-2016	PARTICULARS		AS ON 31-03-2017
₹		a) PRIZES, MEDALS, AWARDS ETC	₹
		(i) STUDENTS	
5,900	1	Dr K V Giri Medals Fund	5,900
88,000	2	Sir V N Chandavarkar Memorial Fund	88,000
3,500	3	Dr C V Hanumantha Rao Prize	3,500
2,150	4	Dr Hay Medal Fund	2,150
3,500	5	Dr M Srinivasaya Prize Fund	3,500
3,500	6	Sir J C Ghosh Memorial Fund	3,500
72,000	7	Prof N S Govinda Rao Medal Fund	72,000
6,500	8	Prof N R Kambatti Memorial Fund	6,500
47,000	9	Mrs Sabita Choudhury Memorial Fund	47,000
10,000	10	Dr Srinivasa Rao Krishnamurthy Award	10,000
10,000	11	Prof S V C Iya Medal Fund	10,000
10,000	12	H R Bapu Seetharam Medal	10,000
10,000	13	Computer Society of India	10,000
2,00,000	14	Seshagiri & Shyam Rao Kaikini Medal	2,00,000
38,000	15	Nuggehalli Narayana Memorial Award	38,000
14,000	16	CEDT Design Award	14,000
50,000	17	Motorola Student Award	50,000
20,000	18	Prof F N Moudawalla Medals	20,000
45,000	19	Prof C V Joga Rao Memorial Fund	45,000
20,000	20	MAA Communications Medal	20,000
25,000	21	Toulousi Award	25,000
93,000	22	Prof K P Abraham Award	93,000
50,000	23	Prof D J Badkas Medal	50,000
1,00,000	24	IBM Scholarship	1,00,000
1,56,000	25	Prof V Rajaraman Scholarship	1,56,000
1,20,000	26	Silicon Graphics Scholarships	1,20,000
50,000	27	S V Sastry Memorial Fund	50,000
70,000	28	Mr Perumal Award	70,000
50,000	29	Dr B G Raghavendra Gold Medal	50,000
50,000	30	Dr K N Krishnaswamy Gold Medal	50,000
73,000	31	Prof ISN Murthy Medal	73,000
50,000	32	Prof Soundarajan Medal-IPC	50,000
1,00,000	33	Kum L A Meera Memorial Fund	1,00,000



AS ON 31-03-2016		PARTICULARS	AS ON 31-03-2017
₹			₹
20,96,143	34	Manish Narayan/Prof R R Tummala Memorial Award	23,16,143
5,11,104	35	Prof Kausal Kishore Memorial Fund	5,11,104
2,50,000	36	Swayambu Memorial Award	2,50,000
1,00,000	37	Dr B K Maller Memorial Award	1,00,000
1,10,000	38	Dr A Nagaraja Rao Medal	1,10,000
1,00,000	39	Dr Karra Narasimha Murthy Medal	1,00,000
1,00,000	40	NASAS Medal	1,00,000
1,34,000	41	Prof A K Rao Medal	1,34,000
1,00,000	42	Dr Narayana Murthy Medal	1,00,000
4,00,000	43	Prof Anil Kumar Memorial Award	4,00,000
50,000	44	Prof Kuloor Memorial Fund	50,000
3,500	45	Prof B H Iyer Memorial Award	3,500
5,00,000	46	Dr A Selvarajan, ECE Dept Endowment Fund	5,00,000
57,000	47	Prof B K Subba Rao Scholarship	57,000
1,23,000	48	Prof P L Bhatnagar/Hewlett Packard Award	1,23,000
1,10,000	49	Roddam Family Medal	1,10,000
2,00,000	50	Subramanyam Rajalakshmi Memorial Award	2,00,000
10,70,000	51	T J Gautam Memorial Endowment/Scholarship	10,70,000
6,09,000	52	Pfizer Inc Travel - OC	6,09,000
2,00,000	53	Dr K R Krishnaswami Endowment	2,00,000
3,61,000	54	Dr Amulya & Vimala Reddy Medal	3,61,000
54,000	55	Alumni Fund – Bombay Chapter	54,000
600	56	P S Narayana Medal	600
1,000	57	K K Malik Medal	1,000
600	58	Guha Research Medal	600
10,265	59	The Indian Economic Association Medal	10,265
10,000	60	Tag Corporation Medal	10,000
50,000	61	ME Department Alumni Medal	50,000
36,000	62	Dr M N S Swamy Medal	36,000
500	63	The Martin Forster Medal	500
400	64	The Sudborough Medal	400
5,00,000	65	Vasantha Jagadisan Memorial Endowment	5,00,000
10,00,000	66	Prof Jagannath Ganguly Scholarship	10,00,000
4,00,000	67	Dr D S Sastry Endowment	4,00,000



AS ON 31-03-2016		PARTICULARS	
₹			₹
3,00,000	68	Royal Society Chemistry-Fellowshp/Symposia	3,00,000
2,00,000	69	G B Meemamsi Award	2,00,000
5,00,000	70	Sarukkai Jagannathan Award	5,00,000
3,10,000	71	Prof M A Viswamitra Memorial award	3,10,000
10,00,000	72	Prof K Venkatachala Iyengar Scholarships	11,00,000
15,00,000	73	Sukrutha Selvarajan Memorial Award	15,00,000
2,00,000	74	Prof N S Lakshmana Rao Medal	2,00,000
3,00,000	75	Dharmambal & B Venkataraman Award	3,00,000
2,21,000	76	Nikhil Memorial Award	2,21,000
6,00,000	77	M N Doreswamy Award	6,00,000
2,25,000	78	C V Serma, Mithreyamma Fellowship	2,25,000
5,00,000	79	Prof K T S Iyengar Medal	5,00,000
1,00,00,000	80	Fali & Vapsi - S Nariman Scholarship	1,00,00,000
-	81	Dr E R C Shekar Scholarship	7,62,000
2,67,50,162		TOTAL (i)	2,78,32,162
		(ii) LECTURES	
20,000	1	Sir C V Raman Lecture Fund	20,000
4,19,000	2	Prof C N R Rao Lecture	4,19,000
1,00,000	3	Potonics Lecture – ECE	1,00,000
75,000	4	Prof D K Banerjee Memorial Lecture Award	75,000
9,05,000	5	Prof R S Krishnan Memorial Lecture Fund	9,05,000
33,000	6	KCT Chidambaram Chettiyar Mem Fund	33,000
56,000	7	Golden Jubliee Memorial Lecture– BC	56,000
1,00,000	8	Dr Rajagopal Rao Endowment Lecture	1,00,000
5,00,000	9	Prof R Srinivasan Endowment Lecture	5,00,000
10,05,000	10	Swati Maiti Memorial Lecture	10,05,000
13,58,000	11	Annual C N R Rao Lecture Series	13,58,000
5,00,000	12	Prof A Srikrishna Memorial Lecture	5,00,000
5,00,000	13	Prof S K Rangarajan Memorial Lecture	5,00,000
25,00,000	14	Dr P S Narayanan Memorial Lecture	25,00,000
-	15	SID Lecture Series	1,00,00,000
			, , ,



AS ON 31-03-2016	PARTICULARS		AS ON 31-03-2017
₹			₹
		(iii)FACULTY AWARD	
65,000	1	Jaya Jayanth Award	65,000
6,00,000	2	Prof Sisir Kumar Chatterjee Award	6,00,000
32,99,500	3	Prof Hubert Aaronson Research Award	32,99,500
5,00,000	4	Prof Preeti Shankar Teaching Award for Asst Professors	5,00,000
44,64,500		TOTAL (iii)	44,64,500
/ 00 000		b) CHAIRS	/ 00 000
6,83,000	1	HAL Professorship Fund	6,83,000
10,00,000	2	ASTRA IDL Ltd	10,00,000
38,84,000	3	Brahm Prakash Chair	38,84,000
10,00,000	4	Tatachem Professorship Fund	10,00,000
10,00,000	5	K S S I D C Ltd	10,00,000
10,00,000	6	MSIL Ltd	10,00,000
15,00,000	7	Unichem Professorship	15,00,000
30,00,000	8	Prof S Dhawan Chair	30,00,000
20,00,000	9	A B B Chair	20,00,000
25,00,000	10	Prof G N Ramachandran Chair	25,00,000
30,00,000	11	Adithya Birla Chair	30,00,000
47,30,000	12	DuPont Chair	47,30,000
10,16,000	13	Alumni Chair	10,16,000
8,00,000	14	ICOS 10 - Endowment/Lectureship/Fellowship	8,00,000
23,29,000	15	Pfizer & Dr Bananra Mylari Seminar/ Symposia-Org Chem	23,29,000
1,00,00,000	16	Rukmini Gopalakrishnachar Chair	1,00,00,000
1,00,00,000	17	Dr M Jeerasannidhi Thirumalachar/Narasimhan Jr Chair	1,00,00,000
42,32,000	18	Shri Sundarrajan Chair Arts & Culture	42,32,000
2,68,77,911	19	L Pratt & Whitney Chair - AE	2,68,77,911
1,00,00,000	20	BEL-IISc Radar Studies	1,00,00,000
1,50,00,000	21	CPRI Professorship	1,50,00,000
25,00,000	22	Sir C V Raman Professorship	25,00,000
1,00,00,000	23	Prof Ramakrishna Rao Chair	1,00,00,000
21,20,00,000	24	Infosys Chair - Dept of Physics & Mathematics	21,20,00,000
10,00,00,000	25	K Vaidyanathan Chair	10,00,00,000
-	26	Mrs Sudha Murty Chair	10,00,00,000
-	27	HAL Chair	1,50,00,000
_	28	K P Abraham Chair	41,00,000
43,04,71,808		TOTAL - CHAIRS	54,91,51,911



AS ON 31-03-2016		PARTICULARS	AS 0N 31-03-2017
₹			₹
		ENDOWMENTS	
2,24,600	1	J C Mahindra Fellowships	2,24,600
3,31,000	2	Tata Hydro Jubilee Post Graduate S'ships	3,31,000
5,000	3	Dr M R A Rao Lecture Medal Fund	5,000
	4	KRS Sastry Memorial Award, Mathematics	51,11,150
45,000	5	Donation from Sanat P Mehta Advocate, Mumbai	45,000
20,000	6	Dr S B Patrappa Award	20,000
25,000	7	C Krishnamurthy Memorial Award	25,000
40,000	8	Kamal N Rao & Padmavathi Rama Rao	40,000
30,000	9	Sanjeev Maheshwari Scholarship	30,000
40,000	10	S K Ranganathan Award	40,000
28,25,000	11	Prof K Srinivasan & Choksi Award	28,25,000
2,50,000	12	A Srinivasan Memorial Fellowship	2,50,000
1,00,000	13	Summer Fellowship-IPC Department	1,00,000
21,000	14	Golden Jubilee TMSC	21,000
1,70,000	15	Sohrab & Coomi Mistry Foundation, Mumbai	1,70,000
12,03,001	16	Golden Jubilee Fund - Materials Engineering	12,03,001
3,54,000	17	Davare Library Fund	3,54,000
1,00,000	18	CSA Research Endowment	9,03,120
10,00,000	19	Photonics Technology (Selvarajan)	10,00,000
3,00,000	20	General	3,00,000
-	21	R I Mazumdar Young Investigator	1,00,00,000
-	22	Vijaya & Rajagopala Rao Bio Research	1,00,00,000
-	23	Shama Rao & Krishna Kaikini	1,12,50,000
-	24	Seshagiri & Krishna Kaikini	1,12,50,000
-	25	Gajanana Hegde Endowment	10,00,000
70,83,601		TOTAL - ENDOWMENTS	5,64,97,871
20,70,58,169		INTEREST ACCUMULATIONS	24,17,84,706
		TATA CHAIRS	
-	1	JRD Tata Chair	4,00,00,000
-	2	JN Tata Chair	4,00,00,000
-	3	Homi Bhaba Chair	4,00,00,000
-	-	TOTAL - TATA CHAIRS	12,00,00,000
68,39,12,150	-	GRAND TOTAL	1,01,78,02,150



### **Fixed Deposits**

	PARTICULARS	AS ON 31-03-2016	INVESTMENTS DURING THE YEAR	WITHDRAWALS DURING THE YEAR	AS ON 31-03-2017
		₹	₹	₹	₹
	FIXED DEPOSITS WITH SCHEDULED BANKS				
1	State Bank of India IISc, Bangalore	35,00,00,000	2,17,50,00,000	75,00,00,000	1,77,50,00,000
2	Canara Bank IISc, Bangalore	85,00,00,000	2,15,00,00,000	1,82,50,00,000	1,17,50,00,000
3	IDBI Bank	6,00,00,000	-	6,00,00,000	-
4	Central Bank of India	90,01,00,000	2,63,52,00,000	2,02,53,00,000	1,51,00,00,000
5	Oriental Bank of Commerce	1,06,50,00,000	96,50,00,000	1,83,50,00,000	19,50,00,000
6	State Bank of Mysore	30,00,00,000	83,00,00,000	65,00,00,000	48,00,00,000
7	Corporation Bank	97,50,00,000	1,02,48,00,000	1,62,49,00,000	37,49,00,000
	TOTAL	4,50,01,00,000	9,78,00,00,000	8,77,02,00,000	5,50,99,00,000



### **Interest Receivable**

	PARTICULARS	AS ON 31-03-2017	AS ON 31-03-2016
		₹	₹
1	Fund for Applied Research	21,48,502	35,33,396
2	a) Prizes, Medals & Endowments Fund	1,47,58,584	1,64,57,653
	b) Tata Chairs	15,51,772	-
3	CISTUP	-	1,08,72,283
4	Tata Welfare Trust - Centre for Counselling Support	6,80,931	3,57,698
5	Students Aid Fund	38,002	38,673
6	Tata Trust Fund for Housing	3,18,203	19,22,602
7	Research & Innovation Fund	12,03,77,947	12,09,48,361
8	Corpus Fund	10,25,50,078	16,89,71,100
9	Interest on Short Term Deposits (Interest Earnings)	9,76,22,473	7,21,50,144
10	Amenities Fund	16,26,296	-
	TOTAL	34,16,72,788	39,52,51,910



## Statement of Actual Expenditure from 1.4.2016 to 31.3.2017

	PARTICULARS	SALARIES & ALLOWANCES	MANPOWER/ JOB CONTRACT	WORKING EXPENSES	RESEARCH ASSOCIATESHIP	TOTAL
	I. RESEARCH & TEACHING DEPTS.	₹	₹	₹	₹	₹
	(i) DN. OF MATH. & PHY. SCIENCES					
1	Mathematics	4,14,91,260	12,52,173	13,87,067	23,89,229	4,65,19,729
2	Instrumentation & Applied Physics	4,14,82,677	5,43,104	24,34,823	23,26,721	4,67,87,325
3	Physics	7,66,26,788	11,13,789	55,07,687	36,90,677	8,69,38,941
4	Centre for Cryogenic Technology	86,09,819	13,22,619	42,63,983	-	1,41,96,421
5	Centre for High Energy Physics	2,43,16,238	5,09,604	16,75,462	1,70,032	2,66,71,336
	TOTAL (i)	19,25,26,782	47,41,289	1,52,69,022	85,76,659	22,11,13,752
	(ii) DN. OF CHEMICAL SCIENCES					
6	Inorganic & Physical Chemistry	5,14,90,517	11,78,619	58,61,128	31,04,063	6,16,34,327
7	Materials Research Centre	2,29,99,872	4,29,657	21,25,835	36,70,588	2,92,25,952
8	Organic Chemistry	2,07,69,961	10,43,262	15,28,820	29,41,007	2,62,83,050
9	NMR Research Centre	88,97,092	4,92,885	6,77,269	27,41,007	1,00,67,246
10		4,01,96,128	10,14,225	25,27,084	15,29,856	4,52,67,293
11	Spectroscopy/Analy.Test Facu, (SATF)	4,01,70,120	10,14,223	5,17,882	13,27,030	5,17,882
''						
	TOTAL (ii)	14,43,53,570	41,58,648	1,32,38,018	1,12,45,514	17,29,95,750
	(iii) DN. OF BIOLOGICAL SCIENCES					
12	Biochemistry	3,53,26,140	5,08,042	41,69,511	21,15,743	4,21,19,436
13	Central Animal Facility	78,11,662	16,14,838	46,66,807	-	1,40,93,307
14	Centre for Ecological Sciences	2,67,56,359	4,44,276	15,11,663	5,76,000	2,92,88,298
15	Microbiology & Cell Biology	3,93,27,568	4,81,190	53,23,851	28,51,719	4,79,84,328
16	Molecular Biophysics Unit	2,72,94,391	5,75,477	43,36,173	37,10,982	3,59,17,023
17	Molecular Reproduction, Develop.& Genetics	2,58,75,150	5,37,867	21,27,785	18,64,645	3,04,05,447
18	Centre for Neuro Sciences	25,14,232	6,85,673	15,27,552	6,88,129	54,15,586
19	Centre for Infect. Diseases Research (CIDR)	-	6,09,405	27,26,822	-	33,36,227
	TOTAL (iii)	16,49,05,502	54,56,768	2,63,90,164	1,18,07,218	20,85,59,652
	(iv) DN. OF ELECTRICAL SCIENCES					
20	Department of Electronic Systems Engg.	3,75,87,228	6,19,475	25,80,763	13,34,538	4,21,22,004
21	Electrical Communication Engineering	6,65,70,435	7,51,885	40,99,677	15,82,452	7,30,04,449
22	Electrical Engineering	5,56,74,694	10,63,410	33,27,673	25,00,412	6,25,66,189
23	Computer Science & Automation	5,52,17,493	17,67,261	33,40,854	9,97,065	6,13,22,673
	TOTAL (iv)	21,50,49,850	42,02,031	1,33,48,967	64,14,467	23,90,15,315



## Statement of Actual Expenditure from 1.4.2016 to 31.3.2017 (contd.)

	PARTICULARS	SALARIES & ALLOWANCES	MANPOWER/ JOB CONTRACT	WORKING EXPENSES	RESEARCH ASSOCIATESHIP	TOTAL
	(v) DN. OF MECHANICAL SCIENCES	₹	₹	₹	₹	₹
24	Aerospace Engineering	7,87,10,215	12,26,328	37,40,839	28,11,847	8,64,89,229
25	Civil Engineering	5,52,53,026	14,74,419	27,03,331	52,85,949	6,47,16,725
26	Chemical Engineering	3,08,06,082	6,91,604	18,43,883	5,71,258	3,39,12,827
27	Mechanical Engineering	5,67,47,343	14,37,050	52,81,014	33,59,842	6,68,25,249
28	Centre for Earth Sciences	1,99,19,520	2,62,166	15,39,767	10,67,821	2,27,89,274
29	Centre for Product Design & Mfrg.	2,20,93,177	5,43,980	14,25,988	2,34,000	2,42,97,145
30	Materials Engineering	5,41,21,881	5,04,063	71,78,740	51,50,156	6,69,54,840
31	Centre for Atmospheric & Oceanic Sciences	2,19,77,974	3,10,006	11,80,216	3,36,194	2,38,04,390
32	Centre for Sustainable Technology	1,38,38,725	3,10,006	10,47,670	3,90,465	1,55,86,866
33	Advanced Facility for Microscopy & Microanalysis	-	4,24,689	24,92,050	-	29,16,739
	TOTAL (v)	35,34,67,943	71,84,311	2,84,33,498	1,92,07,532	40,82,93,284
	(vi) Division of Interdisciplinary Research					
34	Centre for Nanoscience & Engineering	40,24,471	11,56,771	28,75,412	26,50,323	1,07,06,977
35	Supercomputer Education & Research Centre	3,91,07,221	58,86,789	90,25,793	2,95,936	5,43,15,739
36	Interdisciplinary Centre for Energy Research	-	-	7,63,711	-	7,63,711
37	Management Studies	2,21,52,511	7,69,081	7,37,364	31,81,484	2,68,40,440
38	Centre for Contemporary Studies	-	2,75,456	3,90,833	-	6,66,289
39	Interdisciplinary Centre for Water Research	-	2,29,823	4,59,859	-	6,89,682
40	Centre for Biosystems Science & Engineering	20,31,670	58,818	8,70,346	-	29,60,834
41	Computational and Data Sciences	24,29,247	7,30,131	8,87,792	-	40,47,170
	TOTAL (vi)	6,97,45,120	91,06,869	1,60,11,110	61,27,743	10,09,90,842
	(vii) OTHER CENTRES & DEPARTMENTS					
42	J R D Tata Memorial Library	1,82,01,256	33,37,153	15,53,071	-	2,30,91,480
43	Archives & Publications Cell	22,73,178	6,81,434	74,81,523	-	1,04,36,135
44	Centre for Continuing Education	24,05,279	6,60,217	6,57,081	-	37,22,577
45	Undergraduate Programme	1,36,12,129	83,93,461	73,21,433	-	2,93,27,023
46	Students Council	-	-	3,38,647	-	3,38,647
47	Intellectual Property & Technology Licensing	-	6,87,699	65,32,103	-	72,19,802
48	Challakere Camp. Empowered Committee	6,334	21,02,734	19,48,658	-	40,57,726
49	Bioinformatics Centre	73,51,961	-	-	-	73,51,961
50	OCCap	-	79,548	7,01,446	-	7,80,994
	TOTAL (vii)	4,38,50,137	1,59,42,246	2,65,33,962	-	8,63,26,345



# Statement of Actual Expenditure from 1.4.2016 to 31.3.2017 (contd.)

	PARTICULARS	SALARIES & ALLOWANCES	MANPOWER/ JOB CONTRACT	WORKING EXPENSES	RESEARCH ASSOCIATESHIP	TOTAL
		₹	₹	₹	₹	₹
51	II General Academic & Research Provision					
	a) GARP	-	-	96,59,404	-	96,59,404
	b) GATE/IRC	27,01,241	-	2,58,089	-	29,59,330
	c) Integrated PhD/Interdisciplinary Prog	-	45,871	16,65,081	2,54,387	19,65,339
	d) Cumulative Project Development Allow	3,37,83,522	-	-	-	3,37,83,522
	III Services and Maintenance					
52	Central Stores	58,51,401	-	97,771	-	59,49,172
53	Fire Fighting & Security	57,06,083	17,99,406	7,20,728	-	82,26,217
54	Telephones	-	-	58,57,255	-	58,57,255
55	CCMD	2,06,47,474	9,97,032	45,64,01,816	-	47,80,46,322
56	Water Supply & Waste Management	-	3,73,899	-	-	3,73,899
57	Gardens	28,29,444	4,90,370	7,62,819	-	40,82,633
	TOTAL - II & III	3,50,34,402	36,60,707	46,38,40,389	-	50,25,35,498
	IV. AMENITIES					
58	Health Centre	1,05,50,591	59,02,920	11,09,596	-	1,75,63,107
59	Guest House	16,67,719	50,08,006	2,77,725	-	69,53,450
60	Hostel	3,09,60,718	1,24,75,840	51,86,737	-	4,86,23,295
61	Institute of Science Gymkhana	66,67,380	-	3,50,933	-	70,18,313
62	Faculty Club	-	-	2,99,000	-	2,99,000
63	Tata Memorial Club	-	2,89,633	2,55,500	-	5,45,133
64	Centre for Counselling & Support	5,01,016	-	3,82,311	-	8,83,327
65	SC & ST Cell	8,71,527	-	8,61,709	-	17,33,236
66	ICASH	-	60,000	99,412	-	1,59,412
67	Great Days Committee	-	-	1,97,915	-	1,97,915
68	Welfare	-	-	17,19,316	-	17,19,316
	TOTAL - IV	5,12,18,951	2,37,36,399	1,07,40,154	-	8,56,95,504
	V. ADMINISTRATION					
69	a) Central Office/Administrative Units	9,68,23,994	7,51,58,148	2,35,10,418	-	19,54,92,560
70	b) Official Language Unit	9,46,263	44,500	3,70,154	-	13,60,917
	TOTAL - V	9,77,70,257	7,52,02,648	2,38,80,572	-	19,68,53,477



# Statement of Actual Expenditure from 1.4.2016 to 31.3.2017 (contd.)

	PARTICULARS	SALARIES & ALLOWANCES	MANPOWER/ JOB CONTRACT	WORKING EXPENSES	RESEARCH ASSOCIATESHIP	TOTAL
		₹	₹	₹	₹	₹
71	Leave Travel Concession	2,12,08,703	-	-	-	2,12,08,703
72	DLI & Composite Travel Grant	1,20,000	-	-	-	1,20,000
73	Bonus	18,55,257	-	-	-	18,55,257
74	Children Education Allowance	38,42,965	-	-	-	38,42,965
75	Pension	51,25,89,218	-	-	-	51,25,89,218
76	Gratuity, Leave Salary & Commutation of Pension	19,46,04,889	-	-	-	19,46,04,889
77	Contribution to Provident Fund	19,71,252	-	-	-	19,71,252
78	Contribution to Pension Fund	3,07,21,114	-	-	-	3,07,21,114
79	Medical Reimbursement	4,92,51,043	-	-	-	4,92,51,043
	TOTAL - 71 to 79	81,61,64,441	-	-	-	81,61,64,441
	GRAND TOTAL	2,22,05,71,718	15,34,37,787	64,92,68,430	6,36,33,520	3,08,69,11,455



# Statement Showing the Value of Buildings as on 31.3.2017

	NAME OF THE BUILDING	AS ON 31-03-2016	EXPENDITURE DURING THE YEAR	DEPRECIATION FOR 2016-17	AS ON 31-03-2017
		₹	₹	₹	₹
1	Admn. Block (main Building)	74,20,823	-	1,48,416	72,72,406
2	Admn. Block (Fin. & Accounts)	15,16,298	-	30,326	14,85,972
3	Inorganic & Phy. Chemistry	74,11,742	-	1,48,235	72,63,507
4	Organic Chemistry	56,40,619	-	1,12,812	55,27,807
5	Chemical Stores	3,78,697	-	7,574	3,71,124
6	Chemical Engineering	88,77,788	-	1,77,556	87,00,232
7	Carpentry Shed	13,757	-	275	13,482
8	Biochemistry	62,66,235	-	1,25,325	61,40,910
9	Centre for Energy Research (Old MCB)	91,47,920	3,46,550	1,89,889	93,04,581
10	Mechanical Engineering/CPDM	2,64,97,803	-	5,29,956	2,59,67,847
11	Coffee Board/Tata Book House	7,57,537	-	15,151	7,42,386
12	Materials Engg. (Metallurgy)	4,05,47,809	1,88,50,738	11,87,971	5,82,10,576
13	Power Engineering	19,71,100	-	39,422	19,31,678
14	Thermal Power Station	7,60,417	-	15,208	7,45,209
15	High Voltage Engineering	18,79,464	-	37,589	18,41,874
16	Civil Engineering	1,11,30,847	-	2,22,617	1,09,08,230
17	Innovation Centre	25,60,344	-	51,207	25,09,137
18	Instrumentation & Applied Physics	71,06,080	-	1,42,122	69,63,958
19	Soil Mechanics Building	1,13,836	-	2,277	1,11,559
20	Administration Block (Old AE Bldg)	3,53,39,098	3,44,616	7,13,674	3,49,70,040
21	a) Physics (including SAIF)	3,61,18,204	-	7,22,364	3,53,95,840
	b) Physics (Plt.Jub)/CCT/BTIS	27,82,853	-	55,657	27,27,196
22	Library	21,36,523	-	42,730	20,93,793
23	a) Electrical Commn. Engineering	1,24,65,222	-	2,49,304	1,22,15,918
	b) New Block for Electrical Commn. Engineering	-	6,43,67,273	12,87,345	6,30,79,928
24	Electrical Engineering	87,39,634	-	1,74,793	85,64,842
25	Management Studies	14,21,226	-	28,425	13,92,801
26	Rockets & Missiles Lab	15,49,923	-	30,998	15,18,925
	TOTAL C/O	24,05,51,800	8,39,09,177	64,89,220	31,79,71,757



	NAME OF THE BUILDING	AS ON 31-03-2016	EXPENDITURE DURING THE YEAR	DEPRECIATION FOR 2016-17	AS ON 31-03-2017
		₹	₹	₹	₹
	TOTAL B/F	24,05,51,800	8,39,09,177	64,89,220	31,79,71,757
27	Computer Science & Automation	3,69,52,886	45,42,688	8,29,911	4,06,65,663
28	Centre for Info. Processing	6,98,237	-	13,965	6,84,272
29	CSIC Auditorium	36,16,843	-	72,337	35,44,506
30	Molecular Biophysics Unit	44,60,743	-	89,215	43,71,528
31	Material Research Centre	87,53,567	-	1,75,071	85,78,496
32	Solid State & Str. Chem. Unit	54,95,329	-	1,09,907	53,85,422
33	ISRO-IISC. Space Tech. Cell	37,20,768	-	74,415	36,46,353
34	Centre for Ecological Sciences	66,88,119	-	1,33,762	65,54,357
35	ISRO-DRDL Cell including Rocket Test House (JATP)	16,63,175	-	33,264	16,29,912
36	Dept. of Electronic Systems Engg. (CEDT)	1,28,50,354	3,04,35,785	8,65,723	4,24,20,416
37	Lec. Room Block & Admn. Bldg.	11,43,135	-	22,863	11,20,272
38	Students Hostel -ABCD (NESARA)	82,83,856	1,28,96,466	4,23,606	2,07,56,715
39	-do E	4,24,294	-	8,486	4,15,808
40	-do F & G	3,89,510	-	7,790	3,81,719
41	-do H	3,90,622	-	7,812	3,82,810
42	-do J	69,389	-	1,388	68,001
43	-do - M & N Block	1,57,84,055	-	3,15,681	1,54,68,374
44	Men Stud. Hostel (R Block)	14,82,703	-	29,654	14,53,048
45	Married Students Hostel	15,63,001	-	31,260	15,31,741
46	Men Stud. Hostel - K&P Block	40,22,193	-	80,444	39,41,749
47	Lady Stud. Hostel (Ashwini)	6,71,509	-	13,430	6,58,079
48	-do- (Bharani)	8,64,427	-	17,289	8,47,139
49	Department of Mathematics	1,92,42,991	-	3,84,860	1,88,58,131
50	CTS Building (JNC Admn Block)	25,24,894	-	50,498	24,74,397
51	Married Students Block	28,42,758	-	56,855	27,85,903
52	Lady Stud. Hostel (Kruthika)	42,05,810	-	84,116	41,21,693
53	Hoysala House	55,89,133	-	1,11,783	54,77,350
	TOTAL C/O	39,49,46,101	13,17,84,116	1,05,34,604	51,61,95,613



	NAME OF THE BUILDING	AS ON 31-03-2016	EXPENDITURE DURING THE YEAR	DEPRECIATION FOR 2016-17	AS ON 31-03-2017
		₹	₹	₹	₹
	TOTAL B/F	39,49,46,101	13,17,84,116	1,05,34,604	51,61,95,613
54	Married Teachers & RF Apart.	5,90,537	-	11,811	5,78,726
55	Studio Apartments	11,28,118	-	22,562	11,05,555
56	Bungalow No. 1 with OH Tank	6,48,202	-	12,964	6,35,238
57	Bungalow No. 2 (Nano Science)	29,34,700	-	58,694	28,76,006
58	Bungalow No. 3 (AFMM)	55,22,519	-	1,10,450	54,12,069
59	Bungalow No. 5	3,56,622	-	7,132	3,49,490
60	Bungalow No. 7	5,53,471	-	11,069	5,42,402
61	Bungalow No. 8	12,06,346	-	24,127	11,82,219
62	Bungalow No. 9	2,46,786	-	4,936	2,41,850
63	Bungalow No. 10	1,67,835	-	3,357	1,64,478
64	Bungalow No. 11	12,53,077	-	25,062	12,28,016
65	Bungalow No. 12	1,09,483	-	2,190	1,07,294
66	Bungalow No. 13	52,672	-	1,053	51,618
67	Bungalow No. 14	42,131	-	843	41,289
68	Bungalow No. 15	32,693	-	654	32,039
69	Kitchen & Dining Rooms	21,55,250	-	43,105	21,12,145
70	Married Sci.Apart.(CSICHostel)	6,13,315	-	12,266	6,01,049
71	Staff Quarters	33,99,019	-	67,980	33,31,039
72	New Guest House	1,05,01,789	-	2,10,036	1,02,91,753
73	Servants Quarters	14,74,712	-	29,494	14,45,218
74	New Housing Colony	2,45,20,876	(29,42,505)	4,31,567	2,11,46,804
75	Health Centre	38,18,120	-	76,362	37,41,758
76	Infectious Disease Ward	3,651	-	73	3,578
77	Infectious Animal Building	1,58,392	-	3,168	1,55,225
78	Stores for Inflammable Article	29,523	-	590	28,933
79	Gas House	22,643	-	453	22,190
80	Gymkhana Building	96,24,819	-	1,92,496	94,32,323
81	Amenities Hall	5,80,844	-	11,617	5,69,227
	TOTAL C/O	46,66,94,249	12,88,41,611	1,19,10,717	58,36,25,143



	NAME OF THE BUILDING	AS ON 31-03-2016	EXPENDITURE DURING THE YEAR	DEPRECIATION FOR 2016-17	AS ON 31-03-2017
		₹	₹	₹	₹
	TOTAL B/F	46,66,94,249	12,88,41,611	1,19,10,717	58,36,25,143
82	Peripheral Fencing Comp. Wall	32,85,232	-	65,705	32,19,527
83	Augmentation of Water Supply	25,83,445	-	51,669	25,31,776
84	11 KV Ring Supply Main Changeover	10,98,695	-	21,974	10,76,721
85	Kendriya Vidyalaya	3,16,21,936	18,12,514	6,68,689	3,27,65,761
86	Faculty Housing	35,91,107	-	71,822	35,19,284
87	Cement Godown	1,88,368	-	3,767	1,84,600
88	PE-cum-E0's Office	2,09,112	-	4,182	2,04,930
89	Electrical Substation	26,37,088	-	52,742	25,84,346
90	Radio Active Dump	77,382	-	1,548	75,835
91	KSCST Building	3,93,738	-	7,875	3,85,863
92	Genetic Engineering	25,34,346	-	50,687	24,83,659
93	Nursery Building	1,42,128	-	2,843	1,39,286
94	TMSC including Canteen	13,76,170	-	27,523	13,48,646
95	Diesel Generator Room Bldg.	1,39,619	-	2,792	1,36,827
96	Low Cost Houses	45,719	-	914	44,805
97	W&W Shed - Housing Colony	39,822	-	796	39,026
98	Primate Reserch Lab.	29,09,006	-	58,180	28,50,826
99	60-70 Fac. ApartVijnanapura	1,24,87,667	-	2,49,753	1,22,37,914
100	Concourse Open Air Auditorium	2,47,938	-	4,959	2,42,979
101	Accommodation - Class IV Employees (Subedarpalya)	45,81,813	-	91,636	44,90,177
102	Coffee Corner	30,85,254	-	61,705	30,23,549
103	Car Garage behind CTS	1,20,622	-	2,412	1,18,210
104	Centre for Continuing Edn.Bldg.	7,83,038	31,16,983	78,000	38,22,021
105	Supercomputer Building	6,96,92,702	-	13,93,854	6,82,98,848
106	Electricity Supply	2,98,97,850	-	5,97,957	2,92,99,893
107	Security Office at Gate	6,15,516	-	12,310	6,03,206
108	200 Room Hostel for Post-Doctoral Fellows (KRVH)	1,04,34,204	-	2,08,684	1,02,25,520
	TOTAL C/O	65,15,13,768	13,37,71,108	1,57,05,698	76,95,79,178



	NAME OF THE BUILDING	AS ON 31-03-2016	EXPENDITURE DURING THE YEAR	DEPRECIATION FOR 2016-17	AS ON 31-03-2017
		₹	₹	₹	₹
	TOTAL B/F	65,15,13,768	13,37,71,108	1,57,05,698	76,95,79,178
109	Hostel Accommodation for Lady Students	1,12,84,636	-	2,25,693	1,10,58,944
110	Shopping Complex	6,79,511	-	13,590	6,65,921
111	Government School	4,91,242	-	9,825	4,81,417
112	Swimming Pool (Filter House)	5,51,254	-	11,025	5,40,229
113	National Sci. Seminar Complex	4,27,90,847	-	8,55,817	4,19,35,030
114	Footover Bridge across National Highway	13,29,246	-	26,585	13,02,661
115	Security Wall-Vijnanapura Campus	5,09,765	-	10,195	4,99,570
116	Sump and Overhead Tank - Vijnanapura	9,07,136	-	18,143	8,88,993
117	Staff Quarters - Old Lines	47,90,957	-	95,819	46,95,138
118	Molecular Reproduction Development & Genetics (Old)	1,24,28,617	-	2,48,572	1,21,80,045
119	Students Amenities Hall	43,61,556	-	87,231	42,74,325
120	Faculty Quarters - Vijnanapura (VIII Plan)	47,38,023	-	94,760	46,43,263
121	Sound Barrier Compound Wall	6,07,048	-	12,141	5,94,907
122	Men Students Hostel (VIII Plan)	59,95,295	-	1,19,906	58,75,389
123	Road from TMSC to D Gate (VIII Plan)	7,25,676	-	14,514	7,11,162
124	National Centre for Science Information	27,78,128	-	55,563	27,22,566
125	CES/CAS Building	34,86,656	-	69,733	34,16,923
126	Jaya Jayanth Library Building	2,77,643	-	5,553	2,72,090
127	Housing Colony - Vijnanapura (VIII Plan)	55,27,977	-	1,10,560	54,17,417
128	Out-Door Stadium	3,70,763	-	7,415	3,63,348
129	Developmental Biology & Genetics Laboratory	1,84,216	-	3,684	1,80,532
130	Raman Building - Physics	8,15,251	-	16,305	7,98,946
131	Tata Trust - Library Annexe	72,11,752	-	1,44,235	70,67,517
132	Engineering Stores	5,81,955	-	11,639	5,70,316
133	8th Plan RIC Trainee Hostel	15,34,774	-	30,695	15,04,078
134	Improvements to Distribution System	68,16,807	-	1,36,336	66,80,471
	TOTAL C/O	77,32,90,500	13,37,71,108	1,81,41,232	88,89,20,376



	NAME OF THE BUILDING	AS ON 31-03-2016	EXPENDITURE DURING THE YEAR	DEPRECIATION FOR 2016-17	AS ON 31-03-2017
		₹	₹	₹	₹
	TOTAL B/F	77,32,90,500	13,37,71,108	1,81,41,232	88,89,20,376
135	ASTRA/CST	25,30,400	-	50,608	24,79,792
136	D & E type Staff Quarters	54,00,517	-	1,08,010	52,92,507
137	Infectious Block - CAF	25,86,701	-	51,734	25,34,967
138	Disinfectant Tank	91,469	-	1,829	89,640
139	Cow & Sheep Shed - CAF	85,712	-	1,714	83,998
140	`B' Type Quarters	83,69,460	-	1,67,389	82,02,071
141	Sub-way	5,10,176	-	10,204	4,99,973
142	Toilet Block/various Depts	38,03,287	-	76,066	37,27,221
143	1000 Rooms Hostel Block	15,38,84,175	-	30,77,683	15,08,06,491
144	MHRD Hostel Block & Studio Apartments	1,63,89,246	-	3,27,785	1,60,61,461
145	MHRD Scientists Hostel	26,93,507	-	53,870	26,39,637
146	Infectious Animal Facility Bldg	37,67,013	-	75,340	36,91,673
147	Sub-way near Central School	22,97,794	-	45,956	22,51,839
148	NMR Research Centre	5,00,791	-	10,016	4,90,776
149	Centre for Ultrafast Laser Appl.Lab	22,91,227	-	45,825	22,45,403
150	Construction of E Type Qtrs (60 No)	5,65,48,678	-	11,30,974	5,54,17,704
151	Peripheral Road inside Campus	2,44,37,627	-	4,88,753	2,39,48,875
152	UG Sump - Capacity 4.5 Lakh Ltr	10,83,578	-	21,672	10,61,906
153	LTUG Copper Cable from Substation - 5 to High Voltage Engg.	17,43,196	-	34,864	17,08,332
154	Centenary Visitors House	12,73,53,973	-	25,47,079	12,48,06,893
155	Aerospace Engineering	14,74,72,397	-	29,49,448	14,45,22,949
156	Physcial Sciences Complex	18,36,99,252	-	36,73,985	18,00,25,267
157	Biological Sciences Complex	53,48,47,085	-	1,06,96,942	52,41,50,143
158	Nano Science & Electronics	17,59,99,607	-	35,19,992	17,24,79,615
159	Aerodynamic Testing Facility	8,18,69,010	-	16,37,380	8,02,31,630
160	LT Panel Rooms	37,50,925	-	75,018	36,75,906
	TOTAL C/O	2,31,72,97,305	13,37,71,108	4,90,21,368	2,40,20,47,045



	NAME OF THE BUILDING	AS ON 31-03-2016	EXPENDITURE DURING THE YEAR	DEPRECIATION FOR 2016-17	AS ON 31-03-2017
		₹	₹	₹	₹
	TOTAL B/F	2,31,72,97,305	13,37,71,108	4,90,21,368	2,40,20,47,045
161	External Substation	2,14,91,621	-	4,29,832	2,10,61,788
162	Neuroscience Building (Old TIFR)	26,14,422	-	52,288	25,62,134
163	a) New Hostel Complex (11th Plan)	75,44,74,752	-	1,50,89,495	73,93,85,257
	b) 990KVA Electrical Sub Station	28,29,272	-	56,585	27,72,687
	c) 625 KVA 440V DG Sets - 2 Nos	87,92,013	-	1,75,840	86,16,173
164	CAOS Building/Divecha Centre (CSSP)	54,94,031	-	1,09,881	53,84,150
165	Constn. Of New Shopping Complex (Tea Kiosk)	2,49,16,797	48,98,512	5,96,306	2,92,19,003
166	LT Substation & Transformer Yards	13,75,256	-	27,505	13,47,751
167	Constn. Of Sewage Treatment Pant	4,10,57,896	-	8,21,158	4,02,36,738
168	Overhead Tank (2.00 Lakh Litre Capacity	60,58,203	16,80,548	1,54,775	75,83,976
169	E-Type Quarters - 12th Plan	-	23,46,72,601	46,93,452	22,99,79,149
	CHALLAKERE CAMPUS				
1	Construction of Main Gate with Security Complex, Road etc	1,33,31,577	9,27,431	2,85,180	1,39,73,828
2	Compound Wall with Peripheral Road with drains	8,98,94,169	-	17,97,883	8,80,96,286
3	Check Dam - Challakere Campus	-	2,60,50,116	5,21,002	2,55,29,114
4	Construction of Guest House near Solar Power Generation & Res.Centre at Challakere	-	16,98,500	33,970	16,64,530
5	Lecture Hall & Toilet Blocks - TDC	-	49,68,000	99,360	48,68,640
6	UPS Room	-	3,30,151	6,603	3,23,548
7	Formation of Roads at Challakere	-	11,50,368	23,007	11,27,361
	GRAND TOTAL	3,28,96,27,313	41,01,47,335	7,39,95,493	3,62,57,79,155



# Value of Capital Works in Progress as on 31.03.2017

PARTICULARS		AS ON 31-03-2017	AS ON 31-03-2016	
		₹	₹	
1	Construction of E - Type Quarters (12th Plan)	-	19,67,10,132	
2	Consruction of Chemical Sciences Building (12th Plan)	36,87,60,481	23,23,21,301	
3	Extension to Physical Sciences Complex	4,99,16,518	4,57,73,256	
4	New Animal Facilities Building	1,00,71,291	-	
5	New Hydraulics Building for Civil Engineering	6,95,03,483	3,43,75,820	
	New Hydraulics Building for Civil Engineering - Elevator	16,77,780	-	
6	II Floor for Department of Electronics System Engg.	-	89,88,988	
7	New Block for Electrical Communication Engg.	-	5,14,62,637	
8	Conversion to Class Rooms in Management Studies	60,19,833	3,33,318	
9	Erectioning of 12.5 MVA, 66/11 KV Electrical System	1,85,71,838	-	
10	Centre for Neuroscience	3,69,05,283	2,01,28,786	
11	Revamping & Strengthening the Power System	6,24,884	1,69,519	
12	Construction of Check Dam @ Challakere Campus	-	2,58,00,000	
13	Constn. of Lecture Hall & Toilet Blocks (Talent Development Centre) @ Challakere	-	38,75,000	
14	Constn. of Skill Development Centre @ Challakere (HAL)	13,05,15,525	2,65,15,525	
15	Sewage Treatment Plant	2,79,15,500	72,60,000	
16	Centre for Infectious Diseases Research	46,64,541	-	
17	Divecha Centre for Climate Change	1,83,56,238	55,42,132	
	TOTAL	74,35,03,195	65,92,56,414	



## **Bank Balances of Various Bank Accounts**

	PARTICULARS	NATURE OF A/C	ACCOUNT NO.	AS ON 31-03-2017	AS ON 31-03-2016
				₹	₹
1	State Bank of India, IISc Campus	Current	10270575317	32,24,566	3,00,09,698
2	Canara Bank, IISc	Current	0683201000073	36,566	5,626
3	State Bank of India, IISc Campus	Savings	10270577018	20,08,177	25,14,447
4	Canara Bank, IISc	Savings	0683101006975	1,27,75,981	80,01,080
5	State Bank of India, IISc Campus (Corpus Fund)	Savings	10270577154	3,18,96,783	7,79,128
6	State Bank of India, IISc Campus (RIF)	Savings	30204095148	25,19,326	6,58,49,430
7	State Bank of India, IISc Campus (CSSP)	Savings	10270577007	8,14,08,727	4,65,00,999
8	State Bank of India, IISc Campus (Transaction A/c)	Savings	31728098170	7,05,99,937	15,71,80,026
9	Canara Bank, IISc (Transaction A/c)	Savings	683101027696	13,08,24,000	11,99,54,344
10	State Bank of India, IISc Campus (CSSP)	Savings	33799634921	36,27,15,460	30,35,88,264
11	State Bank of India, IISc Campus (KVPY-CSSP)	Savings	10270577392	19,226	50,000
12	State Bank of India, IISc Campus (IISc. Tata Fund - F&A)	Savings	35649065439	1,90,02,131	1,27,97,213
	TOTAL			71,70,30,880	74,72,30,255




# Details for Closing Balances as on 31.3.2017

PART	PARTICULARS	OPENING B	NING BALANCE AS ON 1.4.2016	DEBITS DURING	CREDITS DURING	CLOSING BA	CLOSING BALANCE AS ON 31.3.2017
		DEBIT	CREDIT	I HE YEAK	I HE YEAK	DEBIT	CREDIT
		₩	**	**	₩~	₩	**
	Income & Expenditure A/c	ı	12,88,36,630	1	ı	I	12,88,36,630
A.	Non-Plan Grant A/c	8,23,18,433	1	2,93,82,24,545	3,02,52,00,000	ı	46,57,022
<u></u>	Internal Resources	ı	ı	15,59,96,617	15,59,96,617	ı	1
≝	Plan	1	17,42,91,885	1,37,55,46,459	1,20,54,00,000	ı	41,45,426
E E	Developmental Projects	1	78,54,73,014	1,24,38,50,489	1,39,85,74,468	1	94,01,96,993
2	a) Conferences & Workshops	ı	2,93,48,908	4,45,55,367	3,53,87,850	ı	2,01,81,391
	b) Departmental Initiatives	1	3,39,30,357	1,28,79,378	1,57,34,543	ı	3,67,85,522
	c) Central Facility	ı	7,11,930	90,66,219	1,39,29,614	ı	55,75,325
>	a) Fund for Applied Research	ı	16,95,72,905	30,82,125	3,99,11,139	ı	20,64,01,919
	b) CSIC Projects	ı	25,18,70,797	10,78,77,065	12,05,14,960	ı	26,45,08,692
	c) ODAA Projects	ı	5,06,56,243	11,86,16,692	10,70,38,139	ı	3,90,77,690
5	Sponsored Res. Schemes	ı	3,42,93,58,031	2,68,51,22,998	3,55,75,99,808	ı	4,30,18,34,841
₹	Prizes Medals & Endowments Fund	ı	70,53,08,487	1,87,62,053	37,37,79,051	ı	1,06,03,25,485
VII-A	CISTUP	ı	31,08,72,283	4,78,16,759	3,69,44,476	ı	30,00,00,000
₹	Stock – Central Stores	1,78,85,068	ı	1,29,19,468	1,20,52,286	1,87,52,250	1
×	Centre for Continuing Edn.	ı	2,34,48,176	4,05,64,549	4,79,64,406	ı	3,08,48,033
≍	Outside Scholarships	14,03,982	ı	17,22,76,343	21,34,31,291	ı	3,97,50,966
₹	Deposits - EMF	1	6,57,21,704	24,90,940	10,47,63,982	ı	16,79,94,746
×	Fund for House Building Advance	1	2,45,18,075	ı	2,48,633	ı	2,47,66,708
XIVa	Tata Fund for Housing	1	2,29,23,686	ı	20,45,316	ı	2,49,69,002
<b>×</b>	Institute Corpus Fund	ı	5,54,12,00,228	1	51,39,81,015	ı	6,05,51,81,243
XV(b)	Research & Innovation Fund	ı	2,70,83,47,791	ı	56,87,69,482	ı	3,27,71,17,273
≅ ×	Sir Dorabji Tata Trust Revolving Fund	1	41,51,344	1	8,54,717	ı	50,06,061
×	IISc Centenary Fund	1	4,40,14,544	52,26,724	31,68,750	1	4,19,56,570
	TOTAL	10,16,07,483	14,50,45,57,018	8,99,48,74,790	11,55,32,90,543	1,87,52,250	16,98,01,17,538

Net Credit Balance: ₹ **14,40,29,49,535/-**(2015-16)

Net Credit Balance: ₹ **16,96,13,65,288/-**(2016-17)

Pg 70





#### Balance Sheet as at 31.03.2017

SOURCES OF FUNDS	SCHEDULE	2016-17	2015-16
		₹	₹
Member's Subscription with Interest		1,26,79,71,859	1,26,20,82,756
Employer's Contribution with Interest		10,05,37,024	8,71,16,518
Unclaimed Dues	1	5,88,388	5,88,388
Excess of Income over Expenditure		20,89,21,118	18,64,94,979
TOTAL		1,57,80,18,389	1,53,62,82,641
APPLICATION OF FUNDS	SCHEDULE	2016-17	2015-16
		₹	₹
Investments	2	1,51,17,55,000	1,46,72,55,000
Loans Outstanding		78,07,825	79,74,325
Interest Receivable on Investments		5,73,74,166	5,51,04,408
Cash in Bank - SBI IISc. (A/c. No.10270577290)		10,81,398	59,48,908
TOTAL		1,57,80,18,389	1,53,62,82,641
Significant Accounting Policies		-	-
Notes on Accounts		-	-

Sd/- **Ms. Indumati Srinivasan** 

Financial Controller

Sd/-

Prof. Anurag Kumar

Director



# Income & Expenditure Account for the year ended 31.3.2017

PARTICULARS	2016-17	2015-16
	₹	₹
INCOME		
Interest earned on Investments	12,18,12,280	12,72,21,389
Other Income	-	-
TOTAL	12,18,12,280	12,72,21,389
EXPENDITURE		
Interest Credited to:		
Provident Fund A/c - Member's Subscription	9,61,18,139	10,08,20,886
Provident Fund A/c - Employer's Contribution	32,68,002	33,65,558
Bank Charges	-	-
Excess of Income over Expenditure	2,24,26,139	2,30,34,945
TOTAL	12,18,12,280	12,72,21,389



## Unclaimed Dues for the year ended 31.3.2017

	PARTICULARS	DATE OF LEAVING SERVICE	AS ON 31-03-2017	AS ON 31-03-2016
			₹	₹
1	Joseph	22/10/2003	17,277	17,277
2	Shalini DS	08/12/2006	16,440	16,440
3	Sambasivan C	02/12/2006	40,345	40,345
4	Shailaja BK	24/03/2003	1,59,302	1,59,302
5	Kumar N Shivarajan	01/05/2000	961	961
6	R Nagaraja	09/01/2015	3,54,063	3,54,063
	TOTAL		5,88,388	5,88,388

#### SCHEDULE - 2 PROVIDENT FUND




#### **Investments**

	PARTICULARS	AS 0N 31-03-2017	AS ON 31-03-2016
		₹	₹
1	Central Government Securities	3,55,00,000	4,65,00,000
2	GOI 8% Savings (Taxable) Bonds 2003	73,61,80,000	70,61,80,000
3	Housing & Urban Development Corporation	20,25,00,000	23,25,00,000
4	State Bank of Mysore	12,34,00,000	17,54,00,000
5	State Bank of India	14,00,00,000	-
6	Canara Bank	3,32,00,000	15,07,00,000
7	Corporation Bank	3,82,75,000	3,82,75,000
8	IDBI Bank	-	8,25,00,000
9	Punjab National Bank	3,52,00,000	3,52,00,000
10	ICICI Prudential Income Opportunities Fund	6,00,00,000	-
11	IDFC Cash Fund	6,50,00,000	-
12	UTI Nifty Index Fund	4,25,00,000	-
	TOTAL	1,51,17,55,000	1,46,72,55,000



# Receipts and Payments Account for the year ended 31.3.2017

	RECEIPTS	2016-17		PAYMENTS	2016-17
		₹			₹
ı	Opening Balance				
	Bank Balance - S.B. A/c				
	State Bank of India, IISc Campus (No.10270577290)	59,48,908			
II			ı		
1	Subscription - GPF	13,12,56,306	1	Withdrawals - GPF	22,14,85,342
2	Subscription - CPF	86,29,465	2	Withdrawals - CPF	4,48,213
3	Contribution - CPF	19,71,252	3	Final settlements	-
4	Interest on PF Investments	11,95,42,522	4	Payment of Loans	78,62,900
5	Recovery of Loans	80,29,400	6	Investments Made	69,25,48,311
6	Withdrawal of Investments	64,80,48,311	7	Bank Charges	-
				TOTAL I	92,23,44,766
				Closing Balance	
			II	Bank Balance - S.B. A/c	
				State Bank of India, IISc Campus (No.10270577290)	10,81,398
	TOTAL II	91,74,77,256			
	GRAND TOTAL	92,34,26,164		GRAND TOTAL	92,34,26,164



#### **MUTUAL BENEFIT FUND ACCOUNT**



## Balance Sheet for the year ended 31.3.2017

SOURCES OF FUNDS	SCHEDULE	2016-17	2015-16
		₹	₹
Member's Subscription with Interest (New MBF)		1,52,00,710	1,70,23,762
Excess of Income over Expenditure		2,68,11,278	2,32,94,693
Member's Subscription (Old MBF)		6,19,286	5,46,979
TOTAL		4,26,31,274	4,08,65,434
APPLICATION OF FUNDS	SCHEDULE	2016-17	2015-16
		₹	₹
Investments	1	3,99,00,000	3,78,00,000
Loans Outstanding		-	50
Interest Receivable		19,64,973	25,17,632
Cash in Bank - SBI IISc. (A/c. No.10270577278)		7,66,301	5,47,752
TOTAL		4,26,31,274	4,08,65,434
Significant Accounting Policies		-	-
Notes on Accounts		-	-

Sd/-**Ms. Indumati Srinivasan** 

**Ms. Indumati Srinivasan** Financial Controller

Sd/-

Prof. Anurag Kumar

Director



# Income & Expenditure Account for the year ended 31.3.2017

PARTICULARS	2016-17	2015-16
	₹	₹
INCOME		
Interest earned on Investments	33,60,865	33,74,615
Interest earned on Savings Bank A/c	1,55,720	88,950
TOTAL	35,16,585	34,63,565
EXPENDITURE		
Bank Charges	-	58
Excess of Income over expenditure	35,16,585	34,63,507
TOTAL	35,16,585	34,63,565

#### SCHEDULE -1 NEW MUTUAL BENEFIT FUND



#### **INVESTMENTS**


	PARTICULARS	AS ON 31-03-2017	AS ON 31-03-2016
		₹	₹
1	GOI 8% Savings (Taxable) Bonds 2003	1,97,00,000	89,00,000
2	Punjab National Bank	82,00,000	82,00,000
3	Corporation Bank	-	87,00,000
4	HUDCO	1,20,00,000	1,20,00,000
	TOTAL	3,99,00,000	3,78,00,000



# Receipts and Payments Account for the year ended 31.3.2017

	RECEIPTS	2016-17		PAYMENTS	2016-17
		₹			₹
ı	Opening Balance				
	Bank Balance - S.B. A/c				
	State Bank of India, IISc Campus (No.10270577278)	5,47,752			
1	Subscription - NMBF	3,28,709	<b>I</b>   1	Final settlements - NMBF	21,51,761
	•	, ,			
2	Subscription - MBF	2,41,172	2	Exgratia - NMBF	2,08,115
3	Interest on Investments	40,69,244	3	Outright Grants	-
4	Recovery of Loans	1,08,300	4	Payment of Loans	69,000
5	Investments	87,00,000	5	Investments	1,08,00,000
			6	Bank Charges	-
				TOTAL I	1,32,28,876
				Closing Balance	
				Bank Balance - S.B. A/c	
				State Bank of India, IISc Campus (No.10270577278)	7,66,301
	TOTAL II	1,34,47,425			
	GRAND TOTAL	1,39,95,177		GRAND TOTAL	1,39,95,177





#### **NEW DEFINED CONTRIBUTORY PENSION SCHEME**



### Balance Sheet for the year ended 31.3.2017

SOURCES OF FUNDS	SCHEDULE	2016-17	2015-16
		₹	₹
Member's Subscription with Interest		74,24,010	75,39,117
Employer's Contribution with Interest		74,24,010	75,39,117
Excess of Income over Expenditure		42,49,306	51,61,278
TOTAL		1,90,97,326	2,02,39,512
APPLICATION OF FUNDS	SCHEDULE	2016-17	2015-16
		₹	₹
Cash in Bank - SBI IISc. (A/c. No.3020495794)		1,90,97,326	2,02,39,512
TOTAL		1,90,97,326	2,02,39,512
Significant Accounting Policies		-	-
Notes on Accounts		-	-

Sd/-**Ms. Indumati Srinivasan** Financial Controller Sd/-

Prof. Anurag Kumar

Director



# Income & Expenditure Account for the year ended 31.3.2017

PARTICULARS	2016-17	2015-16
	₹	₹
INCOME		
Interest on Savings Bank A/c	9,94,937	7,08,178
TOTAL	9,94,937	7,08,178
EXPENDITURE		
Bank Charges	57	-
Interest Credited to :		
Provident Fund A/c - Member's Subscription	9,53,426	-
Provident Fund A/c - Employer's Contribution	9,53,426	-
Excess of Expenditure over Income/Income over Expenditure	(9,11,972)	7,08,178
TOTAL	9,94,937	7,08,178



# Receipts and Payments Account for the year ended 31.3.2017

RECEIPTS		2016-17	PAYMENTS		2016-17
		₹			₹
ı	Opening Balance				
	Bank Balance - S.B. A/c		ı		
	(A/c. No.3020495794)	2,02,39,512	1	Remittance of Employee Subscription	3,08,36,221
II			2	Remittance of Employer Contribution	3,08,36,221
1	Subscription - Members	3,07,21,114	3	Remittance of Interest on Employee Subscription	9,53,426
2	Contribution - Employer	3,07,21,114	4	Remittance of Interest on Employer Contribution	9,53,426
3	Interest on Savings Bank A/c	9,94,937	5	Bank Charges	57
				TOTAL I	6,35,79,351
	II	4040545		Closing Balance  Bank Balance - S.B. A/c (A/c. No.3020495794)	1,90,97,326
	TOTAL II	6,24,37,165			
	GRAND TOTAL	8,26,76,677		GRAND TOTAL	8,26,76,677



